



416 N Franklin Street Fort Bragg, CA 95437 Phone: (707) 961-2823 Fax: (707) 961-2802

Meeting Agenda

Finance and Administration Committee

Wednesday, August 10, 2022	4:00 PM	Via Video Conference

MEETING CALLED TO ORDER

ROLL CALL

PLEASE TAKE NOTICE

Due to state and county health orders and to minimize the spread of COVID-19, Committee Members and staff will be participating in this meeting via video conference. The Governor's executive Orders N-25-20, N-29-20, and N-15-21 suspend certain requirements of the Brown Act and allow the meeting to be held virtually.

The meeting will be live-streamed on the City's website at https://city.fortbragg.com/ and on Channel 3. Public Comment regarding matters on the agenda may be made by joining the Zoom video conference and using the Raise Hand feature when the Chair calls for public comment. Any written public comments received after agenda publication will be forwarded to the Committee Members as soon as possible after receipt and will be available for inspection at City Hall, 416 N. Franklin Street, Fort Bragg, California, during normal business hours. All comments will become a permanent part of the agenda packet on the day after the meeting or as soon thereafter as possible, except those written comments that are in an unrecognized file type or too large to be uploaded to the City's agenda software application. Public comments may be submitted to Administrative Assistant Diana Sanchez, dsanchez@fortbragg.com.

ZOOM WEBINAR INVITATION

You are invited to a Zoom webinar. When: Aug 10, 2022 04:00 PM Pacific Time (US and Canada) Topic: Finance and Administration Committee

Please click the link below to join the webinar: https://us06web.zoom.us/j/89168517217 Or Telephone: Dial(for higher quality, dial a number based on your current location): US: +1 669 444 9171 or +1 720 707 2699 (*6 mute/unmute, *9 raise hand) Webinar ID: 891 6851 7217

TO SPEAK DURING PUBLIC COMMENT PORTIONS OF THE AGENDA VIA ZOOM, PLEASE JOIN THE MEETING AND USE THE RAISE HAND FEATURE WHEN THE CHAIR OR ACTING CHAIR CALLS FOR PUBLIC COMMENT ON THE ITEM YOU WISH TO ADDRESS.

1. APPROVAL OF MINUTES

1A. <u>22-388</u> Approve Minutes of June 8, 2022 Finance and Administration Committee Meeting

Attachments: FAC 06082022

2B. <u>22-309</u> Approve Minutes of June 21, 2022

Attachments: FAC 06212022

2. PUBLIC COMMENTS ON NON-AGENDA ITEMS

3. CONDUCT OF BUSINESS

3A. <u>22-401</u> Receive Report from the City's Sales Tax Consultant- Thomas Adams of Avenue Insights & Analytics on Quarter 1 2022 Sales Tax and Business Activity

Attachments: Q1 2022 Sales Tax Update

3B. <u>22-405</u> Receive Report, Review Proposed Fees Schedule and Consider Making a Recommendation to the City Council to Conduct a Public Hearing to Review City-Wide Fees for Fiscal Year 2022-2023

Attachments: Staff Report

Proposed City Wide Fee Schedule FY 22/23 Public Comment 3B

- **3C.** <u>22-400</u> Receive Reportable Items Report: Includes Treasury Report, Approved Intradepartmental Budget Transfers, Contracts Under \$25k Approved by the City Manager, Contract Change Orders Not Exceeding 10% of Contract, and Disbursements Listing
 - Attachments: Q4 FY 2021-22 Staff Report Reportable Items

Treasurer's Report Q4 FY 21-22 Contracts Under \$25K - 4-1-2022 - 6-30-2022 Change Orders Q4

onange orders Q+

Disbursements Q4 FY 21-22

3D. <u>22-406</u> Receive Oral Update from Staff on Departmental Activities

4. MATTERS FROM COMMITTEE / STAFF

ADJOURNMENT

STATE OF CALIFORNIA))ss. COUNTY OF MENDOCINO)

I declare, under penalty of perjury, that I am employed by the City of Fort Bragg and that I caused this agenda to be posted in the City Hall notice case on August 5, 2022.

Diana Sanchez Administrative Assistant

NOTICE TO THE PUBLIC

DISTRIBUTION OF ADDITIONAL INFORMATION FOLLOWING AGENDA PACKET DISTRIBUTION:

• Materials related to an item on this Agenda submitted to the Council/District/Agency after distribution of the agenda packet are available for public inspection in the lobby of City Hall at 416 N. Franklin Street during normal business hours.

• Such documents are also available on the City of Fort Bragg's website at http://city.fortbragg.com subject to staff's ability to post the documents before the meeting

ADA NOTICE AND HEARING IMPAIRED PROVISIONS:

It is the policy of the City of Fort Bragg to offer its public programs, services and meetings in a manner that is readily accessible to everyone, including those with disabilities. Upon request, this agenda will be made available in appropriate alternative formats to persons with disabilities.

If you need assistance to ensure your full participation, please contact the City Clerk at (707) 961-2823. Notification 48 hours in advance of any need for assistance will enable the City to make reasonable arrangements to ensure accessibility.

This notice is in compliance with the Americans with Disabilities Act (28 CFR, 35.102-35.104 ADA Title II).

City of Fort Bragg



416 N Franklin Street Fort Bragg, CA 95437 Phone: (707) 961-2823 Fax: (707) 961-2802

Text File

File Number: 22-388

Agenda Date: 8/10/2022

Version: 1

Status: Business

File Type: Committee Minutes

In Control: Finance and Administration Committee

Agenda Number: 1A.

Approve Minutes of June 8, 2022 Finance and Administration Committee Meeting

City of Fort Bragg



416 N Franklin Street Fort Bragg, CA 95437 Phone: (707) 961-2823 Fax: (707) 961-2802

Meeting Minutes

Finance and Administration Committee

Wednesday, June 8, 2022 4:00 PM	Via Video Conference
---------------------------------	----------------------

MEETING CALLED TO ORDER

Chair Albin-Smith called the meeting to order at 4:00 PM

ROLL CALL

Present: 2 - Tess Albin-Smith and Marcia Rafanan

PLEASE TAKE NOTICE

1. APPROVAL OF MINUTES

1A. <u>22-269</u> Approve Minutes of April 13, 2022

This minutes were approved by the Committee as presented and will be forwarded for Council review.

2. PUBLIC COMMENTS ON NON-AGENDA ITEMS

None.

3. CONDUCT OF BUSINESS

3A. <u>22-267</u> Receive Report and Make Recommendation to the City Council on the Establishment of a Section 115 Trust with Public Agency Retirement Services (PARS) for the Purpose of Pre-Funding the City's Future Unfunded Liability with California Public Employees' Retirement System (CALPERS)

Assistant Finance Director, Isaac Whippy gave a detailed presentation recommending that the City Council establish an IRS Section 115 Trust with Public Agency Retirement System (PARS). Also attending from PARS with additional information about the options for portfolio allocation were Ryan Nikasio, Vice President and Randall Yurchak, Senior Portfolio Manager. <u>Public Comment:</u> None.

<u>Discussion:</u> After much discussion, the committee and staff made a recommendation to establish an IRS Section 115 Trust with PARS for the purpose of PreFunding a Portion of the City's contributions to the California Public Employees' Retirement System (CalPERS).

3B. <u>22-277</u> Receive Report Regarding Childcare for City Councilmembers

Human Resource Analyst, Juli Mortensen gave a detailed presentation about the options for providing assistance for child care for City Council Members.

Public Comment: None.

<u>Discussion:</u> The committee discussed raising the monthly stipend for City Council Members. Another option that was discussed was to give City Council Members and staff a Dependent Care Flexible Spending Account. This option could include a city contribution or not depending on Budget and City Council direction. It was recommended that the committee make a recommendation regarding this matter and send it to our legal team for review and then present to City Council.

3C. <u>22-274</u> Receive Oral Update from Staff on Departmental Activities

Department Update:

Assistant Finance Director Isaac Whippy updated on the following: *Fee Schedule, awaiting General Plan Maintenance Study Result from Matrix Consultant. *Water Rate Study.

*Water Smart Technology.

4. MATTERS FROM COMMITTEE / STAFF

ADJOURNMENT

Chair Albin-Smith adjourned the meeting at 5:28 PM.





Text File File Number: 22-309 416 N Franklin Street Fort Bragg, CA 95437 Phone: (707) 961-2823 Fax: (707) 961-2802

Agenda Date: 8/10/2022

Version: 1

Status: Business

File Type: Committee Minutes

In Control: Finance and Administration Committee

Agenda Number: 2B.

Approve Minutes of June 21, 2022

City of Fort Bragg



416 N Franklin Street Fort Bragg, CA 95437 Phone: (707) 961-2823 Fax: (707) 961-2802

Meeting Minutes

Finance and Administration Committee

Tuesday, June 21, 2022	3:00 PM	Via Video Conference

Special Meeting

MEETING CALLED TO ORDER

Chair Albin-Smith called the meeting to order at 3:20 PM.

ROLL CALL

Present: 2 - Tess Albin-Smith and Marcia Rafanan

1. PUBLIC COMMENTS ON SPECIAL AGENDA ITEMS

None.

2. CONDUCT OF BUSINESS

2A. <u>22-288</u> Receive City Manager's Report Regarding Waiving Water and Wastewater Capacity Fees for Businesses in the Central Business District

City Manager Spaur gave the staff report on this agenda item and asked for Committee input on the deferral of capacity fees. Committee consensus was that the fee deferral should apply to all businesses in the Central Business District (CBD), but be available citywide for existing restaurants or former restaurants on sites anywhere outside the CBD. The Committee Members mentioned a new restaurant business that may be established on the property where the old Piedmont Hotel used to be located. City Manager Spaur said he would request that Assistant City Engineer O'Connor provide the Committee with information on what capacity fees would be for the former Piedmont site. Mr. Spaur will bring forward the Committee's recommendations to City Council at their meeting of June 27, 2022. Public Comment: None.

ADJOURNMENT

Chair Albin-Smith adjourned the meeting at 3:40 PM.

City of Fort Bragg



416 N Franklin Street Fort Bragg, CA 95437 Phone: (707) 961-2823 Fax: (707) 961-2802

Text File

File Number: 22-401

Agenda Date: 8/10/2022

Version: 1

Status: Business

File Type: Staff Report

In Control: Finance and Administration Committee

Agenda Number: 3A.

Receive Report from the City's Sales Tax Consultant- Thomas Adams of Avenue Insights & Analytics on Quarter 1 2022 Sales Tax and Business Activity



City of Fort Bragg Q1 2022 Sales Tax Update



Thomas Adams





10

Sales Tax Performance & Comparisons



Top 25 Sales Tax Producers (~ 66% of total local businesses sales tax revenue)

3

ARCO AM/PM MINI MARTS NOYO HARBOR INN BOATYARD TOBACCO O'REILLY AUTO PARTS CANCLINI TV & APPLIANCE REDWOOD COAST FUELS CHEVRON SERVICE STATIONS RESTAURANTE LOS GALLITOS CVS/PHARMACY RINO SERVICE STATIONS DENNY'S RESTAURANTS RITE AID DRUG STORES DOLLAR TREE STORES ROSSI BUILDING MATERIALS GEO AGGREGATES SAFEWAY STORES HARVEST MARKET SINCLAIR SERVICE STATIONS **KEMPPE LIQUID GAS** SPORT CHRYSLER-JEEP-DODGE MCDONALD'S RESTAURANTS TACO BELL MENDO MILL & LUMBER COMPANY THE BREWERY SHOP TRUE VALUE HARDWARE



City of Fort Bragg Local Business Sales Tax Drivers

Primary Drivers

- Food (Markets & Restaurants): 33%
- Transportation (Auto Sales & Gas Stations): 21%
- Retail: 19%
- Construction: 18%
- Business to Business: 8%

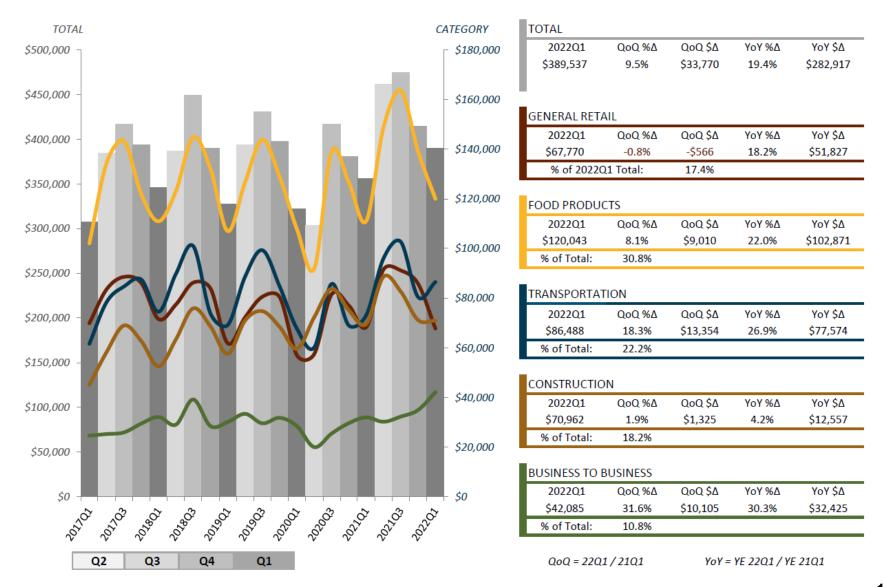
<u>Others</u>

• Miscellaneous: 1%

Fort Bragg 1% Sales Tax Performance

	YE 2019Q1	YE 2020Q1	YE 2021Q1	YE 2022Q1
Total Receipts	\$1,770,876	\$1,707,450	\$1,817,411	\$2,128,296
Net Pools/Admin/Adj	\$217,302	\$163,564	\$359,958	\$392,390
Local Businesses	\$1,553,574	\$1,543,887	\$1,457,452	\$1,735,906
General Retail	\$309,324	\$290,171	\$284,398	\$336,224
Food Products	\$506,937	\$506,918	\$468,599	\$571,470
Restaurants	275,877	267,482	219,761	317,212
Transportation	\$333,716	\$340,235	\$288,025	\$365,599
Service Stations	184,203	200,659	165,962	229,153
Construction	\$265,430	\$273,761	\$300,814	\$313,371
Business To Business	\$126,824	\$123,236	\$107,098	\$139,523
Miscellaneous	\$11,342	\$9,565	\$8,520	\$9,718

Fort Bragg – Q1 Economic Performance

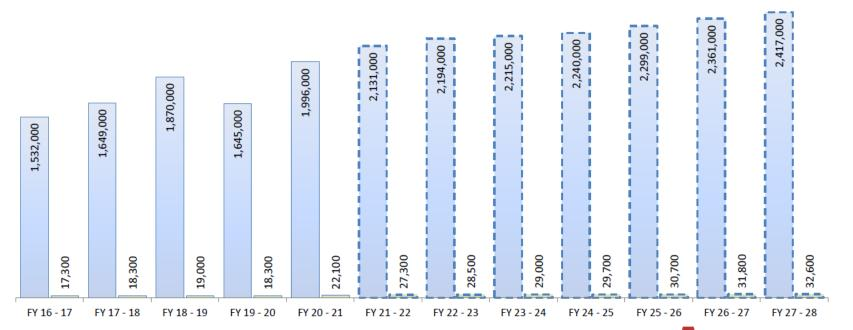


Sales Tax Future?



Fort Bragg 1% Sales Tax Forecast (Soft Landing)

Bradley Burns	FY 20 - 21	FY 21 - 22	FY 22 - 23	FY 23 - 24	FY 24 - 25	FY 25 - 26	FY 26 - 27	FY 27 - 28
Cash Projection	1,996,000	2,131,000	2,194,000	2,215,000	2,240,000	2,299,000	2,361,000	2,417,000
Percent Change	21.3%	6.8%	3.0%	1.0%	1.1%	2.6%	2.7%	2.4%
Prop 172	FY 20 - 21	FY 21 - 22	FY 22 - 23	FY 23 - 24	FY 24 - 25	FY 25 - 26	FY 26 - 27	FY 27 - 28
Cash Projection	22,100	27,300	28,500	29,000	29,700	30,700	31,800	32,600
Percent Change	20.8%	23.5%	4.4%	1.8%	2.4%	3.4%	3.6%	2.5%



8

A V E N U INSIGHTS & ANALYTICS 17

Fort Bragg 1% Sales Tax Forecast (Recession)

radley Burns ash Projection ercent Change rop 172 ash Projection ercent Change		:	FY 20 - 1,996,0 21.3 FY 20 - 22,10 20.8	000 % 21 0	2,1 FY 2	21 - 22 31,000 6.8% 21 - 22 7,300 23.5%		FY 22 2,194 3.0 FY 22 28,5 4.4	2 - 23	2	Y 23 - 2,215,0 1.0% Y 23 - 29,000 1.8%	24 0	2,1 	24 - 25 41,000 -3.3% 24 - 25 8,300 -2.4%		FY 25 2,173, 1.5 FY 25 29,30 3.5	000 % - 26 00	2, F	Y 26 ,312,00 6.4% Y 26 31,200 6.5%	27)	2,30 2 FY 3 32	27 - 28 58,000 2.4% 27 - 28 2,000 2.6%
1,532,000	1,649,000	00	1,870,000		1,645,000		1,996,000		2,131,000	00	2,194,000		2,215,000		2,141,000		2,173,000	00	2,312,000		2,368,000	
60 C C C C C C C C C C C C C C C C C C C	FY 1	18 7 - 18	FY 18	000 ⁽⁶¹	FY 19	0. 20	FY 20	22,100	FY 21	22/300	FY 2	005 2 28,500	FY 2	000 ⁶ 7 3 - 24	FY 24	00£ [°] 87 4 - 25	FY 25	008.45 - 26	FY 2	31,200 9-52	FY 2	000 26 7 - 28



Fort Bragg 1/2% 'Add-on' Forecast (Soft Landing)

Voter Approved	FY 20 - 21	FY 21 - 22	FY 22 - 23	FY 23 - 24	FY 24 - 25	FY 25 - 26	FY 26 - 27	FY 27 - 28
Cash Projection	1,099,000	1,219,000	1,254,000	1,267,000	1,281,000	1,315,000	1,351,000	1,382,000
Percent Change	22.8%	10.9%	2.9%	1.0%	1.1%	2.7%	2.7%	2.3%
887,000 863,000	953,000	895,000	1,219,000	1,254,000	1,267,000	1,315,000	1,351,000	1,382,000
FY 16 - 17 FY 17 - 14	3 FY 18 - 19	FY 19 - 20 FY	20-21 FY 21-22	2 FY 22 - 23	FY 23 - 24 FY 2	24 - 25 FY 25 - 24		FY 27 - 28

10

INSIGHTS & ANALYTICS 19

Fort Bragg 1/2% 'Add-on' Forecast (Recession)

ter Approved	FY 20 - 21	FY 21 - 22		2 - 23	FY 23 - 24	FY 24 - 25			FY 26 - 27	FY 27 - 28
h Projection cent Change	1,099,000 22.8%	1,219,000 10.9%		4,000 .9%	1,267,000 1.0%	1,224,000 -3.4%	1,245, 1.7		1,325,000 6.4%	1,356,000 2.3%
887,000 863,000	953,000	895,000	1,099,000	1,219,000	1,254,000	1,267,000	1,224,000	1,245,000	1,325,000	1,356,000
FY 16 - 17 FY 17 - 1	8 FY 18 - 19	FY 19 - 20	FY 20 - 21	FY 21 - 22	FY 22 - 23	FY 23 - 24	FY 24 - 25	FY 25 - 26	FY 26 - 27	FY 27 - 28

11

Sales Tax Future Caveats – Uncertainty...

- The Pandemic Recession is Different No Playbook Primary impacts to date: restaurants, gas, apparel
- **Regional Impacts Vary –** Greater Impact on areas reliant on International Tourism, Business Travel, Office Workers
- Uncertain Virus/Health Impacts Variants etc. create future uncertainty
- Uncertain Economic Pathway Consumer Behavior, Unemployment Trends, Supply Chains, Energy Markets, Inflation, Interest Rates, 'New Normal'?



Legislative Activity – State Budget Passed

- State budget completed end of June, but Governor and Legislature will continue to negotiate on various aspects and details throughout session
- Bills have had their 'first cut' from 4,000 to 1,800 and will be going to committee in August for discussion and amendments.
- Various land use control bills related to housing and STRs from Wicks, Portantino, & Flora etc. (League opposes)
- Dodd Climate Change Resilience most noteworthy of environmental leg bills
- Sales Tax Exemption bills from Levine (Covid) and Grayson (manufacturing) both being closely watched by League
- State budget includes a variety of 'treasure' for taxpayers & local governments
 - State 'relief' payments of \$9.5 billion (checks of \$200 to \$1,050 to be sent in October to 17.5 million CA tax filers)
 - \$2.3 billion in fiscal relief to small businesses and non-profits
 - \$1.95 billion in emergency rental assistance for low-income households
 - \$1.4 billion for past due utility bills
 - \$700 million for Homeless Encampment Resolution grants over two years
 - \$2.5 billion in funding for a wide variety of affordable housing programs
 - \$25 million for a competitive grant program for local gun buyback
 - \$19.3 climate & energy package (determined in future legislation)

.......

Thank you...Questions?



City of Fort Bragg



416 N Franklin Street Fort Bragg, CA 95437 Phone: (707) 961-2823 Fax: (707) 961-2802

Text File

File Number: 22-405

Agenda Date: 8/10/2022

Version: 1

Status: Business

In Control: Finance and Administration Committee

File Type: Staff Report

Agenda Number: 3B.

Receive Report, Review Proposed Fees Schedule and Consider Making a Recommendation to the City Council to Conduct a Public Hearing to Review City-Wide Fees for Fiscal Year 2022-2023



AGENCY: Finance & Admin

MEETING DATE: August 10, 2022 DEPARTMENT: Finance/CDD/Admin/PD PRESENTED BY: I.Whippy/C.O'Neal

AGENDA ITEM SUMMARY

TITLE:

RECEIVE REPORT, REVIEW PROPOSED FEES SCHEDULE AND CONSIDER MAKING A RECOMMENDATION TO THE CITY COUNCIL TO CONDUCT A PUBLIC HEARING TO REVIEW CITY-WIDE FEES FOR FISCAL YEAR 2022-2023

ISSUE:

The City reviews and update the City's Fees, consistent with the goal to ensure, with only a few exceptions, that fees for City services are sufficient to fully recover the cost of providing those services. The attached proposed fees have been prepared to meet this strategic objective. The last Study was prepared and presented in May 2019, with a few additions and changes to fees for Planning Fees and Small Cell Wireless Facilities Fees in 2020 and 2021. During the 2019 fee schedule review, Staff researched and discussed the historical context of changing fees on an annual basis based on the time each activity described in the fee schedule took to complete. The conversation evolved to asking the question of why the City does a full analysis of fees charged every year and whether this best serves the Public. Staff time for each task and the cost of any external supplies or services are factored into the estimated average cost of performing the service.

The City's fees generate a relatively small portion of the overall forecasted revenue, less than 2% or \$148,000 for the City's General Fund. On the other hand, the amount of staff time required for a full annual analysis is fairly significant, including time spent by Staff throughout the organization. The time expenditure is concentrated in the Finance and City Manager's departments but includes time spent by each of the City's department heads and input from Staff at all levels.

The Finance and Administration Committee reviewed the proposed change to updating fees and recommended that a full analysis only be conducted every three years and that every other year, fees and charges (excluding water, sewer, and drainage capacity fees) are increased by the San Francisco-Oakland-Hayward CPI-U index. Historically, water, sewer, and drainage capacity fees have been increased using Engineering News Record-20 City Construction Cost Index (consistent with Resolution 2412-2000) to adjust impact fees. In September of 2021, the California Legislature passed Assembly Bill (AB) 602 and the Governor signed it into law. AB 602 creates some new requirements for impact fees that went into effect July 1, 2022. Accordingly, staff is not proposing any increases to impact fees at this time and instead intends to hire a consultant to perform a nexus study prior to any proposed changes.

Like prior studies, the attached fee schedule includes a calculation of the cost of providing services offered by the Community Development Department, the Public Works/Engineering Department, General Administrative services, and the Police Department and, with few exceptions, full-cost recovery recommended levels for fees the City charges and deposits collected for the listed services.

Legal Requirements

State law contains a number of provisions that affect a City's establishing and updating City fees. They can be summarized generally as follows:

- (i) A City may set fees to recover the full cost of providing services, but fees cannot be levied in excess of the cost of service or for general revenue purposes.
- (ii) A Cost of Service Study may be used as the basis to calculate and set fees to recover the full cost of providing services and to make findings that the fees reflect a reasonable estimate of the cost of providing the applicable services.
- (iii) As for the process of adopting fees, State law requires that changes to the City's fees be presented to the City Council at a Public Hearing in accordance with Government Code section 66016, which requires that there be two publications of the meeting notice in the local newspaper, advance notice is provided to any party that requests to be notified of any proposed fee adjustments, and that the full package of the proposal is made available to the Public no less than fourteen days prior to the Hearing.
- (iv) In addition, approved changes may take effect no less than 60 days after approval.

Following the review and receiving direction from the Finance & Administration Committee, Staff will publish and provide the noticing requirements for the proposed changes herein and bring the proposed fees before the City Council on September 12, 2022, to conduct a Public Hearing. If approved, Staff recommends that any changes approved pursuant to this item become effective on December 1, 2022, which is 60+ days from the conclusion of the Public Hearing and approval.

Cost Recovery Strategy

Some of the City's fees use a "Developer Deposit Account (DDA)," which is a Deposit against time and materials" approach for recovering the cost of providing many services- in particular, those where the amount of time/cost can vary greatly depending upon circumstances - and where the costs are generally higher; "flat fees" are utilized where the cost of service is typically less, more predictable, where the City Council has decided not to recover the full cost of service, and/or when cost recovery is prescribed or limited to a specific dollar amount by statute.

When an applicant requests a service administered with a deposit against time and materials, they complete a processing agreement, acknowledging the deposit and that they will be charged the actual time and materials costs for the work performed. They also agree to provide additional deposits if the costs exceed the initial deposit collected. The Finance Department sends a statement each quarter showing the individual charges to the project, and the Applicant can follow up with the Planning or Engineering Department with any questions about the work being performed. Using a deposit against time and materials approach provides a more effective means of holding the City and the Applicant accountable for the costs of processing applications that can range from simple and uncomplicated to complicated, controversial, and costly. It also assures the Applicant that the City is not collecting fees in excess of the cost of providing the service. It is not the easiest method to administer, but the advantages outweigh the cost.

This language is consistent with the Council's past policy that developers, rather than taxpayers, should pay for the costs associated with the City's processing of development applications.

ANALYSIS:

Staff time and other costs incurred in conducting City business (such as processing of development and other applications, inspections, agenda and packet preparation, and most other services) are generally measurable and are provided for the benefit of individuals as opposed to the benefit of the community as a whole. Hence, fees for these activities are not taxes, but rather, they are fees for services. The 2022-23 fee schedule update includes the following noteworthy changes:

A. Miscellaneous City Services Fees and Charges

Increases in fees and charges for miscellaneous City services are governed by Government Code Section 66018. Miscellaneous fees and charges are limited to the amount necessary to cover the service's cost. If fees in excess of the cost are collected, they must be used to reduce the service charge cost. Excess fees cannot become a source of revenue for the General Fund. Section 66018 requires a public hearing to be noticed and held before the adoption of the fee increases.Actual costs can vary significantly from year to year based on staffing or the cost of supplies. Staffing costs can vary with turnover. Newer employees typically start at lower pay ranges and with a much lower pension benefit cost (due to the CaIPERS pension reform of 2014).

By transitioning to a cost of living index most years, significant ups and downs in fees can be avoided.

- One category where fees are proposed to be reduced slightly or remain unchanged is Business License Fees, Appeal of Administrative Decision, and Letter of Public Convenience, or Necessity. Staffing changes in the Finance Department and Administration Department in the last three years resulted in a lower cost to provide this service.
- Minor changes are proposed to Public Safety Fees.
- No Changes to Copy Fees as they are more than local print shops and higher than other comparable cities' copying fees.
- The fee structure for Film Permits has been simplified in recent years by eliminating much of the verbiage and, instead, relying on a deposit account to recover City costs.
- No changes are proposed for the Old Rec Center Gym use fees.
- No Changes are proposed to Public Safety Fees.
- Custodian charges for Town Hall use are proposed to increase due to personnel costs for Maintenance position costs and similarly for the AV Tech use and setup fees.
- No Changes are proposed to the Water Conservation Fees

B. Planning and Development Fees

Most of the changes to the Planning & Development fees result from changes in personnel costs. Some have increased as the person performing tasks has changed positions, and several have decreased as newer Staff perform the services. Other times fees change due to a recalculation of staff time associated with task completion, and sometimes it is a combination of both. Itemized below are notable changes to the Planning Department fees.

- 1. Fees that have increased due to changes in personnel costs include Hearing costs, coastal development permits, and use permits.
- 2. Conversely, Fees that decreased due to personnel changes include; Building Permit plan checks for CDD staff and emergency permits.
- 3. Fees that have changed due to recalculation of time and task performance include GIS Mapping fees, sign permit fees, and several administrative permit fees.
- 4. The following fees have changed primarily due to code changes or the method by which a service is performed:
 - a. Address: The cost to assign a street address was removed, and the proposed fee called "address label" now only includes the costs of paper and mailing per the addressing section of the municipal code.

- b. Zoning Letter: The cost to prepare a zoning letter was listed in previous iterations of the fee schedule but left off in the last iteration. It is being included back in as it is a relevant fee for a task that is completed by Staff upon request.
- c. Parking In-Lieu Fees: Continue to be extended to assist new and expanding businesses in the Central Business District. A resolution has been presented to Council to extend the temporary waiver each December since 2012, and Staff is working on an update to the parking codes in the CBD using an MCOG planning grant to make recommendations to modify this fee process.
- d. Cannabis: both cannabis business permit and permit renewal fees were newly added in keeping with code updates authorized by FBMC 9.30.080, which were not previously included in the fee schedule.
- e. Design review costs have increased due to changes to the design guidelines.
- 5. Code enforcement fees are being removed entirely. This change is in response to proposed modifications to chapter 6 and chapter 1 of the FBMC, which will move away from fees and change to administrative penalties consistent with California State Codes. Staff recommends leaving one fee line item for code enforcement for the cost of abatement, which will be charged at Staff fully loaded rates.
- 6. Finally, Staff recommended some changes to the method of fee collection by either collecting a developer deposit (DDA) or changing back to a flat fee when the DDA method was more cumbersome than useful for a particular fee like certificates of compliance and lot line adjustments.

C. Public Works Fees

- 1. The grading and stormwater fee should be changed to a flat fee, as the time to review and condition a grading permit is fairly standard with no significant variation.
- 2. Fees that have gone up due to changes in personnel costs include; the processing fee for street and parade closures due to both personnel cost increases and the time associated with review and coordination; encroachment permit review and issuance fee, annual encroachment permit, annual backflow test, and grease trap application and inspection fees.
- 3. The oversize load permit fee is new, as we have seen a significant increase in modular and manufactured home installations. This fee would be coupled with the \$80 encroachment permit fee, and it covers the cost of time to review and coordinate the route and schedule an oversize load being delivered to town.
- 4. With the wastewater treatment plant upgrade, the improvement district can now provide septage receiving services. A new tipping fee for this service has been proposed.
- 5. While both water and sewer capacity fees have increased in accordance with the Engineering News-Record (ENR) Construction Cost Index by 8.0% between January 2021 and 2022 there are no proposed increases at this time. Instead staff will hire a consultant to perform a nexus study and those fee changes will be brought forward at another time. (ENR Attachment #1)
 - a. Also, per Resolution 4094-2018, the multi-family unit discount multiplier has been incorporated into the proposed fee schedule. It is 0.86 percent of the capacity charge for a single-family home.
- 6. Water and sewer connection costs have increased incrementally due to increases in personnel costs and the costs of materials and supplies.

- a. The high-demand meter was removed from the proposed fees schedule as it is no longer available.
- b. The cost to install the 4" and 6" meters is recommended to be charged as a flat fee instead of a deposit. Installation and costs in not typically variable enough to justify the extra staff time associated with processing deposits and refunds.
- c. The discount fee associated with the installation of a water and sewer service at the same time is being discontinued. Previously assumed cost savings were related to the potential for dual trenching and mobilizing. Due to the required horizontal separation and frequency of water and sewer lines being on opposite sides of the property, there is little to no reduction in costs borne by the City to perform a dual installation, thus, no discount can be afforded to the customer.

FISCAL IMPACT:

Although the exact fiscal effect of the proposed fee changes cannot be accurately estimated, changes in the fees charged for various planning and development fees as well as miscellaneous city services, reflect changes in the cost of providing those services. The fees impacted by the rate changes proposed in the attached resolutions account for approximately 2% of the City's total revenue or \$148,000 for the fiscal year 2022/23.

RECOMMENDED ACTION:

Following the committee's review and discussion, the following action is recommended:

Make a Recommendation to City Council to conduct the Public Hearing on September 12, 2022, and consider adopting the updated fees for various Planning and Development Services, and Miscellaneous City/District services.

ALTERNATIVE ACTION(S):

Conduct the review and direct Staff to provide additional analysis or changes to the proposed fees for action at a future meeting.

ATTACHMENTS:

Proposed Fee Schedule

CONSISTENCY

These fee updates are consistent with established City Council policy requiring full cost-recovery for services provided.

IMPLEMENTATION/TIMEFRAMES:

If approved, the fees will become effective on December 1, 2022. The Consolidated Fee Schedule will be updated and distributed to City staff and will be posted on the City's website.

NOTIFICATION:

None.



CITY OF FORT BRAGG

2022/23 PROPOSED FEES

TABLE OF CONTENTS

INTRODUCTION	3
ANIMAL CARE & CONTROL FEES	4
FINANCE DEPARTMENT FEES	5
REPORTS & BILLING FEES	
BUSINESS LICENSES RENEWAL	
MISCELLANEOUS FEES	6
PLANNING & DEVELOPMENT FEES	7-9
GENERAL INFORMATION and LETTERS	
APPEAL FEES	
BUILDING/SIGN & ADMIN PERMIT FEES	
PLANNING PERMIT FEES	
DEVELOPER DEPOSIT ACCOUNT PROJECTS	
SUBDIVISON MAP	
CODE ENFORCEMENT FEES	
PUBLIC SAFETY FEES	10-11
PUBLIC WORKS FEES	
MISCELLANEOUS FEES	12-13
WASTEWATER ENTERPRISE FEES	14-15
WATER ENTERPRISE FEES	16
WATER/SEWER CAPACITY CHARGE and CONNECTION FEES	17
DRAINAGE FEES	17
WATER CONSERVATION FEES	18
PARKS & FACILITIES USAGE FEES	
TOWN HALL FEES	19

INTRODUCTION

The City of Fort Bragg charges fees to offset the cost of providing various services. Some fees are reviewed on an annual basis to assure that full cost-recovery is provided consistent with established City Council/Improvement District board policies.

The City and District have a policy of recovering the full costs reasonably incurred in providing miscellaneous services of a voluntary and limited nature, such that those receiving the miscellaneous services pay the associated costs and general taxes are not diverted from general services of a broad nature to subsidize unfairly and inequitably such miscellaneous services.

Pursuant to Government Code Section 66018, the specific fees or increases to fees to be charged for such services must be adopted by the City Council and the Municipal Improvement District Board after providing notice and holding a public hearing.

	City of Fort Br	agg			
	Master Fee Sched	ule			
	Schedule of Anima	I Care & C	Control Fees	Current Adopted Fees2022/23 Proposed FeesS*Set by MCHS*Set by MCHS*st by CountySet by MCHS*Set by MCHSSet by MCHS*ISSet by MCHSSet by MCHSISSet by MCHSSet by MCHS	
	EGORY	Actual Costs	2019/20 Fees		-
Ado	otion, Surrender Impoundment and Medical Fee	S			
1	Adoption Fees		Set by MCHS*	Set by MCHS*	Set by MCHS*
2	Protective Custody Hold		Set by County	Set by County	Set by County
3	Spay/Neuter Fees		Set by MCHS*	Set by MCHS*	Set by MCHS*
4	Vaccinations/Medications/Tests/Microchip		Set by MCHS	Set by MCHS	Set by MCHS
5	Veterinary Services		Set by MCHS	Set by MCHS	Set by MCHS
6	Feed & Care Fees Impound/Redemption Fee - Unaltered		Set by MCHS	Set by MCHS	Set by MCHS
7	1st Offense		\$40	\$40	\$40
8	2nd Offense		\$60		
9	3rd and Subsequent Offenses		\$100		
	Impound/Redemption Fee - Altered		φ100	φ100	φ100
10	1st Offense		\$20	\$20	\$20
11	2nd Offense		\$40		
12	3rd and Subsequent Offenses		\$60		
<u> </u>	Surrender Fees:		\$ 00		\$00
13	Stray Animals		Set by MCHS	Set by MCHS	Set by MCHS
14	Owner Surrender		Set by MCHS		
	Hear	ing Fees			
15	Vicious Potentially Dangerous Animal Hearing Fee		\$500	\$500	\$500
		icenses	• · · ·		· · · · · · · · · · · · · · · · · · ·
16	Altered		\$25	\$25	\$25
17	Unaltered		\$55	\$55	\$55
18	Duplicate License/Tag		\$5	\$5	\$5
			Double	•	
19	Delinquent Licensing Penalty - altered		license fee		Double license fee
			Double	Double license	
20	Delinquent Licensing Penalty - unaltered		license fee	fee	Double license fee
21	Potentially Dangerous/Vicious Dog License		\$100	\$100	\$100

*Mendocino Coast Humane Society

	Schedule of	FINANCE F	EES			
CATI	EGORY	Actual Costs	2019/20 Fees	Current Adopted Fees	2022/23 Proposed Fees	% Change
	Reports,	Billing, etc.			-	
22	Audit Reports - complete set	\$34	\$35	\$36	\$34	-6%
23	Audit Reports - subsets	\$17	\$15	\$16	\$16	0%
24	Replace Lost Accounts Payable or Payroll Check	\$43	\$42	\$42	\$42	0%
25	Return Check (Charge for return of bad check from bank or financial institution + staff time)	\$42	\$40	\$42	\$42	0%
	Budget Document copy	\$69	\$65	\$68	\$69	2%
	Utility Bill Payment by phone	\$7	\$5	\$5	\$5	0%
28	Utility Bill - Final Notice Penalty	\$58	\$62	\$64	\$58	-10%
29	Utility Profile Fee (one free in 12-month period) + Printing	\$57	\$57	\$57	\$57	0%
	Business	License Fee	S:			
30	Initial License	\$83	\$110	\$87	\$83	-5%
31	Expedited B/License - 2 days or less	\$158	-	\$149	\$158	6%
32	Initial License for Home Occupation	\$53	\$70	\$58	\$53	-9%
33	Change of Name	\$13	\$20	\$13	\$13	0%
34	Change of Ownership	\$70	\$95	\$78	\$70	-10%
35	Change of Business Location	\$94	\$92	\$92	\$93	1%
36	Duplicate License	\$10	\$10	\$10	\$10	0%
37	Bingo License	\$10	\$10	\$10	\$10	0%
38	License Renewal (annually)	\$79	\$79	\$79	\$79	0%
39	License Renewal for Home Occupancy (annually)	\$60	\$61	\$61	\$60	-2%
40	Non-Profit Business License	\$46	\$45	\$45	\$45	0%
41	Small, one-time jobs (under \$2,000)	-	\$20	\$20	\$20	0%
	Vehicle Delivery Business - Operational Rate					0%
42	(annually)	-	\$50	\$50	\$50	0%
	Tobacco Selle	ers License	Fees:			
43	Annual License	\$187	\$195	\$185	\$187	1%
44	Change of Business Location	\$45	\$50	\$42	\$43	2%
45	Change of Name	\$16	\$15	\$15	\$15	0%
46	Change of Ownership	\$43	\$50	\$42	\$43	2%

ATI	EGORY	Actual Costs	2019/20 Fees	Current Adopted Fees	2022/23 Proposed Fees	و Cha
		eal Fees			•	
17	Appeal of Water Bill	\$201.87	\$200	\$200	\$200	0
18	Appeal of Administrative Decision	\$415	\$445	\$445	\$415	-7
	Certification	of Docum	ents			
9	First Page (includes copy), Each additional page \$0.25	\$11	\$11	\$11	\$11	0
Ū	Copy Fees Cha			V	ψ	
			Cost of	Cost of	Cost of	
			Reproduction	Reproduction +	Reproduction +	C
50	Aerial Photographs	-	+ 15%	. 15%	15%	
	Black & White Copies:					
51	8 ½ x 11 & 8 ½ x 14 (per page)	-	\$0.25	\$0.25	\$0.25	C
52	11 x 17 (per page)	-	\$0.40	\$0.40	\$0.40	C
	Color Copies:				T	
53	8 ½ x 11 & 8 ½ x 14 (per page)	-	\$0.45	\$0.45	\$0.45	C
54	11 x 17 (per page)	-	\$0.75	\$0.75	\$0.75	C
	Engineering Plans					
55	Black & White Copies:	-	\$3	\$3	\$3	C
56	Color Copies	-	\$5	\$5	\$5	C
	Electronic Response to Records Request (flash drive					
57	only)	\$27	\$5	\$5	\$5	C
	Electric Charging Station Fee (1st hour Free)	-	Free: 1st Hour and \$1.50 (per hour thereafter)	Free: 1st Hour and \$1.50 (per hour thereafter)	Free: 1st Hour and \$1.50 (per hour thereafter)	0
59	Letter of Public Convenience or Necessity	\$203	\$235	\$210	\$203	-3
50	Letter of Public Convenience or Necessity - Public Hearing	\$582	\$680	\$680	\$581	-1
51	Publications and Reports	-	Cost of Printing + 15%	Cost of Printing + 15%	Cost of Printing + 15%	C
_			Cost of Reproduction	Cost of Reproduction +	Cost of Reproduction +	C
62	Zoning Maps, General Plan Maps, Other Maps	-	+ 25%	25%	25%	
	Film Permit Processing Fee:	Permit Fee	es			[
3	Major Event		\$50	\$50	\$50	C
4	Minor Event		\$100	\$100	\$100	0
5 5	Event Deposit Account:		ψ100	ψ100	ψισσ	
<u> </u>	NOTE: A deposit account will be set up to cover c	I	L wees & equipr	nent required d	uring filming	

	Schedule of PLANNING	AND DEVE		EES		
CATE	EGORY	Actual Costs		Current Adopted Fees	2022/23 Proposed Fees	% Change
66	General Inform Address Label	\$12	salars	\$33	\$12	-64%
67	Inclusionary Housing Fees (Interim)	Determined at time of application	Determined at time of application	Determined at time of application	Determined at time of application	
68	Research Fee (Hourly)	\$53	\$55	\$55	\$53	-4%
69	Pre-application Analysis & Meetings(s)	\$339	Costs Incurred; \$550 Deposit	Costs Incurred \$550 Deposit	\$340	n/a
	Geographic Information System (GIS) Site Map	\$53	\$20	\$21	\$55	162%
	Technical Advisory Committee Rev				Ų Ū Ū	10270
71	Minor	\$556		\$630	\$560	-11%
72	Major	Costs Incurred	Costs Incurred	Costs Incurred	Costs Incurred	0%
	Zoning Letter (Hourly)	\$192	\$115	\$104	\$190	83%
		n-Lieu Fees				
	Existing Commercial Building		Fee waived	Fee waived	Fee waived	0%
75	New Commercial Building		Fee waived	Fee waived	Fee waived	0%
	Note: The City Council adopted Resolution No. 4482-20 Parking-In-Lieu Fees through December 31, 2022	21 establishir	ng a temporary	moratorium on tr		
		Appeals				
76	Appeal Fee for Code Enforcement Actions *Note: If appeal is sustained, fee will be refunded		Equal to Code Enforcement Fee	Equal to Code Enforcement Fee	Equal to Code Enforcement Fee	0%
77	Appeal of Planning Commission Decision to City Council* (This fee is to file the appeal Only, Appeal process costs will be covered by a DDA Account)	-	\$1,000	\$1,000	\$1,000	0%
78	Additional Appeal Fee to the Applicant for Planning Commission Decision to the City Council for Permits that require CEQA Review (EIR)	-	\$10,000	\$10,000	\$10,000	0%
79	Additional Appeal Fee to the Applicant for Planning Commission Decision to the City Council for Permits that require CEQA Review (MND or CatEX)	-	\$3,000	\$3,000	\$3,000	0%
80	Appeal of Administrative Permit to Planning Commission	\$ 452	\$390	\$375	\$375	0%
	Appeal of Sign Permit to Planning Commission	\$ 218	\$210	\$218	\$220	1%
		Permit Fees	S			
	Public Works- Engineering Review					
	New construction (120 sf - 1000 sf)	\$159	n/a	\$150	\$159	6%
83	New construction (>1000 sf)	\$255	n/a	\$245	\$255	4%
84	New Construction- Requiring Water/Sewer Review	\$95	n/a	\$90	\$95	6%
85	Fire Sprinklers, Grease Trap, backflow	\$127	n/a	\$120	\$127	6%
86	Commercial Remodels-Change of Use (Increased capacity)	\$95	n/a	\$90	\$95	6%
87	Frontage, driveway, parking, circulation, flatwork	\$159	n/a	\$150	\$159	6%

	Schedule of PLANNING	AND DEVE		-EES		
CATE	EGORY	Actual Costs	2019/20 Fees	Current Adopted Fees	2022/23 Proposed Fees	CI
	Community Development Department (CDD-Pla	anning Revi	ew)			
88	Over the Counter Permit	\$55	\$158	\$55	\$55	-
89	Interior Remodel	\$81	n/a	\$110	\$81	
90	Residential Site Plan Review	\$80	n/a	\$125	\$80	-
91	Commercial Site Development/Land Use Review	\$160	n/a	\$250	\$160	-
•	Non-Departmental	φ100	n/a	Ψ200	ψισσ	
92	Demolition	¢110		\$115	\$118	
92	Amendment to Plan set or Conditions (voluntary or	\$118	-	φ115 	φπο	
93	corrections)	\$86	-	\$85	\$86	
94	Complex Project requiring costs incurred (min initial deposit)*	DDA	_	*\$2,000	*\$2,000	(
04	General Plan Maintenance Fee			φ <u>2</u> ,000	φ2,000	
			1.5% of	Waived by Res	Waived by Res #	(
95		-	Valuation	# 4471-2021	4471-2021	
96	Waste Management Checklist processing Fee	54.52	\$40	\$40	\$55	3
	Note: Waste recycling deposits are refunded based on a pro-			g target met.		
	Sian Pe	ermit Fees				1
97	Permanent & Temporary	\$54	\$50	\$30	\$50	6
	Political (Refundable Deposit)	\$100	\$100	\$100	\$100	(
	Planning Commission Sign Permit (no public hearing					5
99	required)	\$325	\$200	\$208	\$324	5
	Administra	ative Permit	S*			
100	Administrative Coastal Development Permit	\$1,449	\$1,100	\$1,143	\$1,450	2
101	Administrative Design Review	\$687	\$580	\$603	\$685	1
	Administrative Design Review (Public Art, Murals,					(
	Paint Colors)	\$40	\$30	\$40	\$40	
	Administrative Variance	\$775	\$580	\$603	\$775	2
	Amendment to Administrative Permit (major/minor) Certificate of Compliance	\$460 \$856	\$580 \$805	\$603 \$805	\$460 \$855	-2
	Floodplain Development Permit	\$662	\$580 \$580	\$603	\$662	6
	Limited Term Permits not requiring TAC review	\$164	\$360 \$150	\$156	\$165	6
107	Mobile Vending Unit Permit (includes business license	ψ10 4	φ150	ψ100	ψ105	1
108	fee)	\$650	\$571	\$571	\$650	1
	Annual Renewal - Mobile Vending Unit Fee	\$500	\$500	\$500	\$500	(
109	Minor Use Permit	\$1,159	\$930	\$966	\$1,160	2
110	Medical Marijuana Cultivation Minor Use Permit	\$398	\$610	Costs Incurred	DDA	
111	Cannabis Business Permit	\$863	New	New	\$865	(
	Cannabis Business Permit Renewal	\$269	New	New	\$270	(
113	Public Hearing (requested for Administrative Permit)	\$963	\$1,000	\$1,018	\$960	-
	Amendment to Design Review, CDP, Use Permit (Minor - no environmental and public hearing required)	\$457	\$480		DDA	(
114				Costs Incurred		
115	Emergency Permit	\$444	\$461	\$634	\$445	-3
4.4.5	Permits Requiring Plan				* · · • • •	
	Hearing Cost (in addition to permit fee, below)	\$1,180	\$900	\$935	\$1,180	2
	Adult-Oriented Business Permit	\$1,110	DDA	DDA	DDA	r
	Certificate of Appropriateness	\$394	\$440	\$440	\$395	-1
	Coastal Development Permit	\$1,449 \$722	\$1,143 \$200	\$1,188 \$200	\$1,450 \$725	2
	Coastal Development Permit for Second Units Design Review	\$723 \$687	\$800 \$603	\$800 \$627	\$725 \$685	-
	Use Permit	\$007 \$1,159	\$966	\$1,004	\$1,160	9 1
122	Use remin	ψι,ιυ υ Γ	4900	ψ1,004	φ1,100	1 '

*Charged for DDA Complex projects which exceeds scope of Review covered by the proposed fee schedule.

	Schedule of PLANNING	AND DEVE		EES		
				Current	2022/23 Proposed	%
CATE	EGORY	Actual Costs	2019/20 Fees	Adopted Fees	Fees	Change
	Developer Depos	sit Account	Projects			
			Costs			
123	Cannabis Manufacturing Use Permit	-	Incurred	Costs Incurred	Costs Incurred	n/a
124	Variance	\$775	\$722	\$750	\$775	3%
	Planning Pe	rmit Extens	ion*			
125	Non-subdivision; does not require a public hearing	\$120	\$150	\$150	\$120	-20%
	Non-subdivision; requires a public hearing before the		· · · ·			
126	Director	\$470	\$300	\$300	\$470	57%
127	Non-subdivision; requires a public hearing before the					70/
127	Planning Commission	\$1,156	\$1,242	\$1,242	\$1,155	-7%
128	Annexation		DDA	DDA	DDA	
129	Development Agreement		DDA	DDA	DDA	
	Environmental Review: Negative Declaration;					
130	Environmental Impact Report		DDA	DDA	DDA	
131	General Plan Amendment		DDA	DDA	DDA	
132	Local Coastal Plan Amendment		DDA	DDA	DDA	
133	Mitigation Monitoring		DDA	DDA	DDA	
134	Planned Development Permit		DDA	DDA	DDA	
	Rezoning		DDA	DDA	DDA	
136	Specific Plan		DDA	DDA	DDA	
	Sub	divisions				
	Subdivision Map:					
137	Extension of Time	120	\$170	\$177	\$120	-32%
138	Final Map	-	DDA	DDA	DDA	
139	Improvement Plan, Plan Check, Construction Inspectior	-	DDA	DDA	DDA	
140	Minor Subdivision (<5 Parcels)	-	DDA	DDA	DDA	
	Major Subdivision (>5 Parcels)	-	DDA	DDA	DDA	
	Parcel Merger	-	DDA	DDA	DDA	
	Parcel Map	-	DDA	DDA	DDA	
144	Reversion to Acreage	-	DDA	DDA	DDA	
	Certificate of Compliance	856	DDA	DDA	\$855	
146	Lot Line Adjustment	496	DDA	DDA	\$495	
	Code Enfo	prcement fee	es			
4 4 7	Cost of Abatement Nuisances by City Forces		N/a	N/a	Costs Incurred	
147						

*At the discretion of the Community Development Director , applicants may require to

NOTE: At the discretion of the Director, a deposit account may be required in lieu of a flat fee for any planning permit(s) deemed likely to substantially exceed the City's typical costs in processing the permit.

	Schedule of PUE	BLIC SAFE	TY F <u>EE</u> S						
				Current					
		Actual	2019/20	Adopted	2022/23	%			
САТІ	EGORY	Costs	Fees	Fees	Proposed Fees	Change			
CAT				1 663	Toposeu Tees	Change			
4.40	Alarm Fees- Charged for exc	essive faise		¢co	¢50	00/			
	After third false alarm in calendar year	-	\$50	\$50	\$50	0%			
	After fourth false alarm in calendar year	-	\$100	\$100	\$100 \$200	0%			
	After fifth false alarm in calendar year Reinstatement bond, annually	-	\$200 \$500	\$200 \$500	\$200 \$500	0% 0%			
151	Reinstatement bond, annually	-	\$300	\$500	\$500	0 /0			
Miscellaneous Recordings & Copies									
			\$275 +	\$275 +					
	Civil Subpoena Appearance Fee (Audio tape recording		additional	additional	\$275 + additional				
152	copy)	-	time/rate	time/rate	time/rate	0%			
			adjustment	adjustment	adjustment				
153	Fingerprinting fee	\$23	\$30	\$30	\$30	0%			
	Digital photographs (evidence)		\$27 + cost of	\$27 + cost of	\$27 + cost of				
			photo	photo supplies	photo supplies				
			supplies	(\$1/sheet of	(\$1/sheet of photo				
4.5.4			(\$1/sheet of	photo paper or	paper or digital CD	00/			
154		-	photo paper	digital CD	copy+postage if	0%			
			or digital CD	copy+postage if	mailed).				
			copy+postage	mailed).					
			if mailed).						
155	Insurance Letter for Crime Report	\$26	\$25	\$25	\$25	0%			
156	Record clearance checks	\$56	\$57	\$57	\$57	0%			
157	Vehicle accident report - video tape copy	-	\$25	\$25	\$25	0%			
	Miscellaneous Storag	in foos	-	-					
	Stored Evidence Vehicle Fee (when stored onsite; per	e lees							
158	day)	\$13	\$12	\$12	\$12	0%			
159	Repossessed Vehicle Release	φ15 -	\$15	\$15	\$15	0%			
160	Gun Storage Fee	\$71	\$70	\$70	\$70	0%			
		.	<i></i>			0,0			
	Vehicle Release (for towed vehicle) - normal release								
161	NOTE: Tow Charge when applicable is due to City	\$102	\$100	\$100	\$100	0%			
	prior to release of vehicle by local tow company								
	Parking Citation Penalties	& Violations							
162	Administrative Fee (for cancelling a violation issued								
L	when person fails to display their handicap placard)	-	\$25	\$25	\$25	0%			
	Blocking a driveway	-	\$45	\$45	\$45	0%			
	Disabled Parking Space w/o Disabled Plate or Placard	-	\$285	\$285	\$285	0%			
	Electric Vehicle Charging Violation (More than 4 hours)	-	\$45	\$45	\$45	0%			
	Non-Electric Vehicle Parked in EV Parking space	-	\$45	\$45	\$45	0%			
-	Small, one-time jobs (under \$2,000)	-	\$45	\$45	\$45	0%			
	No Parking	-	\$45	\$45	\$45	0%			
	Off Street Parking Violation	-	\$45	\$45	\$45	0%			
	Parked More than 18" from Curb	-	\$45	\$45	\$45	0%			
	Parked on Sidewalk	-	\$45	\$45	\$45	0%			
	Parking in Alley	-	\$45	\$45	\$45	0%			
	Parking Space Markings	-	\$45	\$45	\$45	0%			
	Permit Parking Only	-	\$45	\$45	\$45	0%			
	Red zone	-	\$45	\$45	\$45	0%			
	Timed Parking Zone	-	\$45	\$45	\$45	0%			
	Wrong side of Road	-	\$45 \$45	\$45	\$45 \$45	0%			
	Yellow loading Road	-	\$45 \$75	\$45	\$45 \$75	0%			
168	72- Hour continuous Parking (parking violation)	-	\$75	\$75	\$75	0%			

	Schedule of PUE	3LI(C SAFE	TY FEES			
CATI	EGORY	1	tual sts	2019/20 Fees	Current Adopted Fees	2022/23 Proposed Fees	% Change
	Skate Park Facility Vic	lati	ons				
169	First offense		-	\$5	\$5	\$5	0%
170	Second violation within a year		-	\$10	\$10	\$10	0%
171	Third or further violation within a year		-	\$25	\$25	\$25	0%
	Licenses						
172	Bicycle License		No fee	No fee	No fee	No fee	0%
	Taxicab Fees:						
	Initial Permit Application Fee	\$	135.30	\$135	\$135	\$135	0%
174	Initial Taxi Driver Background Check	\$	119.38	110 +DOJ	110 +DOJ	110 +DOJ	0%
	Annual Renewal License Fee:						
175	For first vehicle		-	\$50	\$50	\$50	0%
176	Additional vehicle(s)		-	\$10	\$10	\$10	0%
	Dance Fees						
177	Public dance, per event		-	\$75	\$75	\$75	0%
	Dances at a fixed place of business where alcoholic						
178	beverages are sold, annually		-	\$300	\$300	\$300	0%
	Dances at fixed place of business where alcoholic						
	beverages are not sold, annually		-	\$150	\$150	\$150	0%
180	Dances, as defined in the FBMC Section 5.12.080			No fee	No fee	No fee	0%

		Actual			Current	2022/23 Proposed	%
ATE	EGORY	Costs		2019/20 Fees	Adopted Fees	Fee	Chang
	Miscella	neous l	Fees				
181	Grading & Storm Water Protection Permit Fee		397	Actual cost incurred for staff review and approval; \$300 deposit	Actual cost incurred for staff review and approval; \$300 deposit	\$395	0%
	Streets and	d Facilit	ty Fe	es			
	Street Furniture Permit Fees:						
182	First Year			\$155	\$155	\$155	0%
183	Renewal: Subsequent Years			\$55	\$55	\$55	0%
184	Processing Fee for Parade/Street Closure	\$35	0	\$270	\$270	\$350	0%
)epo	sit to Borrow City-Owned Equipment						
185	Barricades (deposit, per barricade)	-		30% of cost of borrowed barricades (i.e number borrowed x \$35 x 30%)	30% of cost of borrowed barricades (i.e number borrowed x \$35 x 30%)	30% of cost of borrowed barricades (i.e number borrowed x \$35 x 30%)	0%
186	36" Reflective Traffic Cone (deposit, per cone)	_		30% of cost of borrowed cones (i.e number borrowed x \$25 x 30%)	30% of cost of borrowed cones (i.e number borrowed x \$25 x 30%)	30% of cost of borrowed cones (i.e number borrowed x \$25 x 30%)	0%
187	28" Reflective Traffic Cone (deposit, per cone)	-		30% of cost of borrowed cones (i.e number borrowed x \$15 x 30%)	30% of cost of borrowed cones (i.e number borrowed x \$15 x 30%)	30% of cost of borrowed cones (i.e number borrowed x \$15 x 30%)	0%
88	18" Reflective Traffic Cone (deposit, per cone)	_		30% of cost of borrowed cones (i.e number borrowed x \$10 x 30%)	30% of cost of borrowed cones (i.e number borrowed x \$10 x 30%)	30% of cost of borrowed cones (i.e number borrowed x \$10 x 30%)	0%
189	12" Reflective Traffic Cone (deposit, per cone)	-		30% of cost of borrowed cones (i.e number borrowed x \$8 x 30%)	30% of cost of borrowed cones (i.e number borrowed x \$8 x 30%)	30% of cost of borrowed cones (i.e number borrowed x \$8 x 30%)	0%
90	No Parking Tripod (deposit, per tripod)	_		30% of cost of borrowed cones (i.e number borrowed x \$30 x 30%)	30% of cost of borrowed cones (i.e number borrowed x \$30 x 30%)	30% of cost of borrowed cones (i.e number borrowed x \$30 x 30%)	0%

	Schedule of PU	BLIC WOR	KS FEES			
CATI	EGORY	Actual Costs	2019/20 Fees	Current Adopted Fees	2022/23 Proposed Fee	% Change
	Public	Works Fees				
191	D-2 Rate for Hourly Supervision of Contractors Modifying City Water System	-	-	Fully loaded staff rate of employee(s) performing work; deposit required.	Fully loaded staff rate of employee(s) performing work; deposit required.	
192	Pot Holing		Costs Incurred	Costs Incurred	Costs Incurred	
193	Preparation Fee for Borrowing City Equipment	78.97	-	-	\$80	100%
	Encroachme	ent Permit I	ees			
	ormance Bond					
· ·	ded, licensed contractors shall not be required to comply Deposit	with the dep	sits specified) \$500	\$500	\$500	0%
195	For excavation within paved roadway, alley, or easement areas	-	\$2/square foot		\$2/square foot	0%
<u>196</u>	For excavation within unpaved roadway, alley, or easement areas	-	\$1/square foot	\$1/square foot	\$1/square foot	0%
197	For excavation within parkway or sidewalk area, whether or not improved with concrete sidewalk	-	\$5/square foot	\$5/square foot	\$5/square foot	0%
	For all other public improvements	-	Use estimated construction cost determined by the developer and approved by the City Engineer	Use estimated construction cost determined by the developer and approved by the City Engineer	Use estimated construction cost determined by the developer and approved by the City Engineer	
<u>198</u>			* ***	* ***	* 27	0%
	Permit Review & Issuance Fee hit Inspection Fee	-	\$80	\$80	\$95	19%
	Annual Encroachment Permit	\$95.00	\$95	\$90	\$95	6%
201	Trenching	\$63.64	\$50 (1st 100 lf) + \$0.25/lf afterwards	\$50 (1st 100 lf) + \$0.25/lf afterwards	\$50 (1st 100 lf) + \$0.25/lf afterwards	
202	Sidewalk Closure (façade improvements, sidewalk sales,etc)	See fee calc tab	\$70	\$70	\$70	0%
	Street Closure	\$161.04	-	-	\$160	100%
204	Inspection Fees - Repairs & Replacements	\$79.56	65	65	80	23%
205	Miscellaneous Permits (not covered elsewhere; per location)		\$100	\$100	\$100	0%
	Parking (per week; per space) Sidewalk, Curb & Gutter, Ramp, Conform Paving &		\$25	\$25	\$25	0%
207	Driveway	\$63.64	\$0.10/sf	\$0.10/sf	\$0.10/sf	
208	Oversize Load Permit	\$15.00	-	-	\$15	New fee
209	Fine for Working without Encroachment Permit		Double cost of permit	Double cost of permit	Double cost of permit	

CATE	GORY	Actual Costs	2019/20 Fees	Current Adopted Fees	2022/23 Proposed Fee	% Chang
-		erprise Fe	es			
Back	flow Prevention Device Fees:					
210	Inspection Fee - New Backflow Installation	\$60		\$60	\$60	
211	Annual test fee if performed by City personnel (should the device fail the test, customer is responsible for repairs & would receive one follow-up retest at no charge)	\$133	\$125	\$105	\$130	24%
	Annual fee for private business who wishes to be listed as a Backflow Prevention Device Tester (upon filing the proper documentation with the City Clerk)		\$225	\$225	\$225	0%
	Temporary backflow device for special events	\$100	100	100	\$ 100	0%
	se Trap/Interceptors:	A / A A		A 4 4 A	A / A A	
214	Initial Application Fee	\$166	\$155	\$145	\$160	
215	Annual Inspection Fee	Vorks Fees \$95	\$85	\$80	\$95	100/
	ary Sewer Fees	490	φου	φου	φ α υ	19%
Jame						
216	Permit and inspection of connections to the sanitary sewer system per residential or nonresidential unit	\$162	\$145	\$150	\$160	7%
217	Permit and inspection of apartment connections to the sanitary sewer system	-	\$140 + \$10 per each unit in excess of 5 units	\$140 + \$10 per each unit in excess of 5 units	\$160 +\$10 per unit in excess of 5 units	
218	Extension of sewer mains or other work required, such as setting manholes or installing pump stations, to extend service to an area or parcel to accommodate a connection	-	Actual cost of work; \$70 for written cost estimate		Actual cost of work; \$70 for written cost estimate	
219	During Normal Operation Hours	_	hour; hourly rate is based	Minimum charge of one hour; hourly rate is based on the current rate of employee, including	Minimum charge of one hour; hourly rate is based on the current rate of employee, including benefits & overhead	
220	If After Hours*	-	Minimum charge to cover up to 3 hours; rate is based on three times the current overtime rate of employee, including benefits & overhead. Hourly rate	Minimum charge to cover up to 3 hours; rate is based on three times the current overtime rate of employee, including benefits & overhead. Hourly rate	Minimum charge to cover up to 3 hours; rate is based on three times the current overtime rate of employee, including benefits & overhead. Hourly rate thereafter, rate is based on the current overtime	

	Schedule of PUBLIC WORKS FEES							
	EGORY	Actual Costs	2019/20 Fees	Current Adopted Fees	2022/23 Proposed Fee	% Change		
<u>Trea</u>	<u>ted Wastewater Disposal Fee</u>							
221	Septage Receiving Station Tipping Fees		-	-	\$0.20/ gallon and a \$40 gate fee			
	Water Ent	erprise Fee	es					
222	Water Charges for Voluntary Water Sales (per Hundred Cubic Feet (HCF)	-	\$15.54	\$15.54	\$16.32	5%		
223	Water Account Deposit	-	\$150	\$150	\$150	0%		
224	Water Hydrant Meter Rental Deposit	-	\$950	\$950	\$950	0%		
225	Water Hydrant Meter Rental (per month)	\$0	\$25	\$25	\$25	0%		
226	Water Line Testing and Forms	-	Cost Incurred	Cost Incurred	Cost Incurred	0%		
227	Water Meter Split Evaluation	\$73	\$65	\$65	\$70	8%		
228	Water Turn On/Off at Customer Request	\$34	\$30	\$30	\$35	17%		
229	Water Turn On After Hours*	\$206	\$200	\$200	\$200	0%		
*after	hours is considered after 2:30 on regular business; and	anytime on v	veekends and he	olidays	· · · · · · · · · · · · · · · · · · ·			
230	Greywater Reuse Application Fee	-	\$47	\$50	\$50	0%		

CITY OF FORT BRAGG

2022/23 PROPOSED FEES

Schedule of WATER CAP	ACITY & C							
Schedule of WATER CAPACITY & CONNECTION FEES Actual 2019/20 Current 2022/23 Proposed CATEGORY Fees Adopted Fees Fee								
PACITY CHARGE	-	\$4,631	\$4,631	\$4,631				
/ Unit Capacity Charge (Res# 4094-2018)	-	-	\$3,983	\$3,983				
WATER SERVICE	E CONNECTIO	ON FEES						
vice Туре	1		Over 30 feet, \$/ft.	Fee				
Service			\$38.30	\$2,624				
ervice			\$40.87	\$3,165				
•				\$4,121				
				\$4,030				
•				\$5,721				
Disc Meter - Low Demand				\$4,560				
				\$7,597				
			\$54.75	\$10,980				
METER C	ONLY INSTAL	L						
	Actual	2019/20	2019/2020	2022/23 Proposed				
	Costs	Fees	Adopted Fees	Fee				
	-	\$738	\$738	\$950				
	-	\$1,123	\$1,123	\$1,210				
ervice Split into 2 - 5/8" x 3/4"	-		\$1,123	\$1,639				
•	-	\$1,911	\$1,911	\$2,144				
		\$2,986	\$2,986	\$2,062				
		Time &	Time &					
	-	Materials	Materials	\$4,949				
		Time &	Time &					
	-	Materials	Materials	\$7,203				
MET	ER SPLIT							
" meters on existing service	-	\$1,188	\$1,188	\$1,259				
with street crimp in cement sidewalk	-	\$1,548	\$1,548	\$1,580				
	WATER SERVICE vice Type Service ervice ervice Split into 2 5/8" x 3/4" e Service ervice Split into 5 5/8" x 3/4" Disc Meter - Low Demand METER C ervice Split into 2 - 5/8" x 3/4"	WATER SERVICE CONNECTION vice Type Service Service Service ervice Split into 2 5/8" x 3/4" Service ervice Split into 5 5/8" x 3/4" METER ONLY INSTAL METER ONLY INSTAL Actual Costs - ervice Split into 2 - 5/8" x 3/4" - ervice Split into 2 - 5/8" x 3/4" - ervice Split into 2 - 5/8" x 3/4" - ervice Split into 2 - 5/8" x 3/4" - ervice Split into 2 - 5/8" x 3/4" - ervice Split into 2 - 5/8" x 3/4" - ervice Split into 2 - 5/8" x 3/4" - ervice Split into 2 - 5/8" x 3/4" - ervice Split into 2 - 5/8" x 3/4" - ervice Split into 2 - 5/8" x 3/4" - ervice Split into 2 - 5/8" x 3/4" - ervice Split into 2 - 5/8" x 3/4" - ervice Split into 2 - 5/8" x 3/4" - ervice Split into 2 - 5/8" x 3/4" - ervice Split into 2 - 5/8" x 3/4" - ervice Split into 2 - 5/8" x 3/4" - ervice Split into 3 - 5/8" x 3/4" - ervice Split into 3 - 5/8" x 3/4" <td< td=""><td>WATER SERVICE CONNECTION FEES vice Type Service </td><td>y Unit Capacity Charge (Res# 4094-2018) - - \$3,983 WATER SERVICE CONNECTION FEES Over 30 feet, \$/ft. Service \$38.30 ervice \$40.87 ervice Split into 2 5/8" x 3/4" \$43.16 e Service \$44.82 ervice Split into 5 5/8" x 3/4" \$56.34 Disc Meter - Low Demand \$50.81 METER ONLY INSTALL Adopted Fees - \$738 \$738 \$738 - \$1,123 \$1,123 ervice Split into 2 - 5/8" x 3/4" - \$1,123 - \$738 \$738 - \$1,123 \$1,123 ervice Split into 2 - 5/8" x 3/4" - \$1,123 - \$1,123 \$1,123 ervice Split into 2 - 5/8" x 3/4" - \$1,123 - \$1,911 \$1,911 \$2,986 \$2,986 \$2,986 Time & Time & Time & - Materials Materials - Materials Materials</td></td<>	WATER SERVICE CONNECTION FEES vice Type Service	y Unit Capacity Charge (Res# 4094-2018) - - \$3,983 WATER SERVICE CONNECTION FEES Over 30 feet, \$/ft. Service \$38.30 ervice \$40.87 ervice Split into 2 5/8" x 3/4" \$43.16 e Service \$44.82 ervice Split into 5 5/8" x 3/4" \$56.34 Disc Meter - Low Demand \$50.81 METER ONLY INSTALL Adopted Fees - \$738 \$738 \$738 - \$1,123 \$1,123 ervice Split into 2 - 5/8" x 3/4" - \$1,123 - \$738 \$738 - \$1,123 \$1,123 ervice Split into 2 - 5/8" x 3/4" - \$1,123 - \$1,123 \$1,123 ervice Split into 2 - 5/8" x 3/4" - \$1,123 - \$1,911 \$1,911 \$2,986 \$2,986 \$2,986 Time & Time & Time & - Materials Materials - Materials Materials				

FORT BRAGG CITY COUNCIL RESOLUTION NO.3989-2017 DATED MARCH 27,2017 1.The City will not required separate water and/or sewer connections for any Accessory Dwelling Unit(ADU) 2. If a property owner chooses not to establish a separate water connection and/or a separate sewer connection for an ADU, a connection fee must be paid accordance with the City's adopted fee schedule. 3. The City will not require payment of water or sewer capacity fees for any ADU 0% 0%

CITY OF FORT BRAGG

2022/23 PROPOSED FEES

Master F	City of Fort Bragg Master Fee Schedule Schedule of SEWER CAPACITY & CONNECTION FEES								
CATEGORY	Actual Costs	2019/20 Fees	Current Adopted Fees	2022/23 Proposed Fee	% Change				
SEWER CAPACITY CHARGE	-	\$3,640	\$3,640	\$3,640	0%				
SEWER SERVICE		DN FEES							
Sewer Service Type									
Sewer Connection Only (no water)			Over 30 feet, \$/ft.	Fee includes 30 feet of pipeline					
4" Lateral, 4' Deep			\$73.29	\$2,199					
4" Lateral, 6' Deep			\$90.47	\$2,714					
4" Lateral, 8' Deep			\$116.62	\$3,498					
4" Lateral,10' Deep			\$145.18	\$4,355					
6" Lateral, 4' Deep			\$84.46	\$2,534					
6" Lateral, 6' Deep			\$102.13	\$3,064					
6" Lateral, 8' Deep			\$128.62	\$3,858					
6" Lateral, 10' Deep			\$157.68	\$4,730					

FORT BRAGG CITY COUNCIL RESOLUTION NO.3989-2017 DATED MARCH 27,2017

The City will not required separate water and/or sewer connections for any Accessory Dwelling Unit(ADU)
 If a property owner chooses to establish a separate water connection and/or a separate sewer connection for an ADU, a connection fee must be paid accordance with the City's adopted fee schedule.


3. The City will not require payment of water or sewer capacity fees for any ADU

CATEGORY	Actual Costs	2019/20 Fees	Current Adopted Fees	2022/23 Proposed Fee	% Chang
CATEGORI	LAND USE CLASSIFICAT		Adopted Tees	166	Onang
RVH, RH, RM	LAND USE CLASSIFICA	-	¢0.45042	¢0.4504	00/
		\$0.15013	\$0.15013	\$0.1501	0%
RL		\$0.37054	\$0.37054	\$0.3705	0%
RS, RR		\$0.37054	\$0.37054	\$0.3705	0%
CN, CO, CBD, CG, CH		\$0.14623	\$0.14623	\$0.1462	0%
IH, IL, HD, IT		\$0.14623	\$0.14623	\$0.1462	0%
PR		\$0.14361	\$0.14361	\$0.1436	0%
PF		\$0.05068	\$0.05068	\$0.0507	0%
OS		\$0.21541	\$0.21541	\$0.2154	0%

		ctual	2019/20	Current Adopted	2022/23	%
		osts	Fees	Fees	Proposed Fee	Change
WA	TER CONSERVATION PENALTIES					
CAT	EGORY				PENALTY	
	alties for Violation:					
STA	GE:1					
1.	First Offense:					
	a.Minor Offense				\$20 + written warnin	
	b.Major Offense				100 + written warnir	ng
2.	Second Offense:					
	a.Minor Offense				\$100	
	b.Major Offense				\$500	ļ
3.	Third or Subsequent Offense:					
	a.Minor Offense				\$500	ļ
	b.Major Offense				\$1,000	-
STA	GE:2					
1.	First Offense:					
	a.Minor Offense				\$100	
	b.Major Offense				\$250	
2.	Second Offense:					
	a.Minor Offense				\$250	
	b.Major Offense				\$500	ļ
3.	Third or Subsequent Offense:				A =4 4	4
	a.Minor Offense				\$500	ł
	b.Major Offense				\$1,000	-
0.7.4						
	GE: 3 & 4				¢εοο	
1.	First Offense				\$500	4
2.	Second Offense				\$1,000	4
3.	Third or Subsequent Offense	onvioc to			¢4.000	ł
	The City Manager may instruct staff to shut off the water s	ervice to			\$1,000	J

CATEGORY	Actual Costs	2019/20 Fees	Current Adopted Fees	2022/23 Proposed Fee	Cha
TOW	N HALL				
Additional Use Beyond Basic 12 Hours (per hour)	-	\$120	\$10	\$10	
Basic Use Fee (each 12 hours)		\$125	\$125	\$125	(
Non-Profit Use Fee (each 12 hours)	-	\$60	\$60	\$60	
Custodian Charge (per hour during normal hours of wor	\$78.71	\$62	\$62	\$78	2
Custodian Charge (per hour; Overtime Rate)	\$216.12	\$186	\$186	\$216	1
Deposit for Alcohol Use	-	\$500	\$500	\$500	
Security/Cleaning & Key Deposit		\$200	\$200	\$200	
AV Equipment Use & Setup Fee (hourly) Min. 2 hours. \$44/hourly charge thereafter	\$155	\$135	\$135	\$140	4
AV Tech after hours charge (hourly) - Per event	\$182	\$178	\$178	\$182	2
Normal Hours: 8am - 5pm (Mon-Fri), excluding holidays.	· · ·	•	er than Normal Ho	·	1

FILM PERMIT FE				
	Actual	2019/20	Current	2022/23 Proposed
CATEGORY	Costs	Fees	Adopted Fees	Fee
PERMIT PROCESSIN	G FEE			
Minor Events (up to 7 days)	\$50	\$50	\$50	\$50
Major Events (over 7 days)	\$100	\$100	\$100	\$100
Event Deposit Account:		A deposit	A deposit	A deposit account
		account will	account will be	will be set up to
		be set up to	set up to cover	cover cost of
		cover cost of	cost of	employees &
		employees &	employees &	equipment
	-	equipment	equipment	required during
GYM USE				
	Actual	2019/20	Current	2022/23 Proposed
CATEGORY	Costs	Fees	Adopted Fees	Fee
Basic Use Fee (per hour)	-	\$20	\$20	\$20
Daily Use Fee (12 hours)	-	\$100	\$100	\$100
		F ++	Бел	
		Fee established	Fee established on	Fee established on
Extended Use Fee		on case-by-	case-by-case	case-by-case
Extended Ose Fee		case basis by	basis by City	basis by City
		City Manager		Manager
	-			
Non-Profit Use Fee (for up to 3 hours of use)	-	\$25	\$25	\$25
SMALL CELL WIRELESS	FACILITIES	FEES		
	Actual	2019/20	Current	2022/23 Proposed
CATEGORY	Costs	Fees	Adopted Fees	Fee
Small Cell Wireless Permit Application Fees				
Collocated Small Cell Wireless Facilities (up to five				
cells)	-	-	\$500	\$500
Collocated Small Cell Wireless Facilities (per cell			\$100	\$100
beyond five)	-	-	\$100	\$100
New Pole or Structure for Small Cell Wireless Facility (p	-	-	\$1,000	\$1,000
Master License Agreement (MLA) Administrative Fee			Actual	Actual Cost/DDA
	-	-	Cost/DDA	
Additional actual costs related to processing Small Cell	-		Actual	
Wireless Facilities applications		-	Cost/DDA	Actual Cost/DDA
Annual Administrative Review, Inspection, Monitoring &	-	-		
Small Cell Attached to City-Owned Pole or Structure	-	-	\$270	\$270
Small Cell Not Attached to City-Owned Pole or	-	-	\$270	\$270
		-	Per MLA	Per MLA
Small Cell Covered by MLA Additional actual costs related to administering small		_		



For the best experience, open this PDF portfolio in Acrobat X or Adobe Reader X, or later.

Get Adobe Reader Now!

City of Fort Bragg



Text File

File Number: 22-400

Agenda Date: 8/10/2022

Version: 1

Status: Business

File Type: Staff Report

In Control: Finance and Administration Committee

Agenda Number: 3C.

Receive Reportable Items Report: Includes Treasury Report, Approved Intradepartmental Budget Transfers, Contracts Under \$25k Approved by the City Manager, Contract Change Orders Not Exceeding 10% of Contract, and Disbursements Listing



CITY OF FORT BRAGG 416 N. FRANKLIN, FORT BRAGG, CA 95437 PHONE 707/961-2823 FAX 707/961-2802

FINANCE AND ADMINISTRATION COMMITTEE ITEM SUMMARY REPORT

AGENDA ITEM TITLE:	Receive Reportable Items Report
TO:	Finance and Administration Committee
MEETING DATE:	AUGUST 10, 2022

BACKGROUND AND OVERVIEW:

Municipal Code and fiscal policies of the City of Fort Bragg require certain items to be reported to the Finance and Administration Committee each Fiscal Quarter. Items required to be reported are:

- 1) The City's investment portfolio- Treasurer's Report
- 2) Approved intradepartmental budget transfers
- 3) Contracts under \$25,000 which are approved by the City Manager
- 4) Change orders approved by the City Manager per Purchasing Policies and Procedures
- 5) List of disbursements

The reportable items for Quarter four of the Fiscal Year 2021/22 have been compiled to be presented today.

There were no approved intradepartmental budget transfers for the Quarter.

RECOMMENDATION:

The committee accept the Quarter's report ended June 30, 2022, for information purposes only.

ALTERNATIVES:

Request additional information related to reportable items.

ATTACHMENTS:

- 1. Treasurer's Report (Investment Portfolio)
- 2. Contracts under \$25k Report
- 3. Change Orders Report
- 4. Disbursements Listing

CITY OF FORT BRAGG

TREASURER'S REPORT

June 30, 2022



OVERVIEW

The City's investment objectives in order of priority are to provide safety, ensure the preservation of capital, provide sufficient liquidity for cash needs and earn a competitive rate of return (yield) within the confines of the California Government Code and the City Investment Policy.

- Safety Safety of principal is the foremost objective of the investment program. Investments for the City will be made in a manner that seeks to ensure the preservation of capital in the overall Portfolio.
- Liquidity The City's investment portfolio will remain sufficiently liquid to enable the City to meet all operating requirements, which might be reasonably anticipated.
- Yield The City's investment portfolio shall be designed with the objective of attaining a market rate of return throughout the budgetary and economic cycles, taking into account the investment risk constraints, liquidity needs, and cash flow characteristics of the Portfolio.

To view the City's Investment and Fiscal policy, refer to the City's Annual Budget.

Reports on the City's investment portfolio and cash position are developed by the Finance Director/City Treasurer and reviewed by the Finance & Administration Committee quarterly.

California statutes authorize cities to invest idle or surplus funds in a variety of credit instruments as provided for in the California Government Code, Section 53600, Chapter 4 – Financial Affairs. The table below identifies the investment types that are authorized for the City by the California Government Code (or the City's investment policy, where more restrictive) that address interest rate risk, credit risk, and concentration of credit risk. During the quarter ended, the City's permissible investments included the following instruments:

Authorized Investment Type	Maximum Maturity	Maximum Percentage of Portfolio	Maximum Investment in One Issuer
Local Agency Investment Fund (State Pool)	N/A	Unlimited	\$50 Million
U.S. Treasury Obligations	5 years	Unlimited	None
U.S. Government Agency Issues	5 years	Unlimited	None
Repurchase Agreements	90 days	10%	None
Bankers' Acceptances (must be dollar denominated)	270 days	40%	None
Commercial Paper - A rated minimum	180 days	15%	None
Certificates of Deposits - FDIC insured	5 years	50%	None
General obligations of any State or Political subdivision - AA rated minimum	5 years	30%	None
Money market mutual funds holding - Cash and U.S. Government Obligations	N/A	None	None

Governmental Accounting Standards Board Statement 31 requires the City to recognize the fair market value of its investments at the end of each fiscal year. The market values of investments included in this report were obtained from the State Controller's office for Local Agency Investment Funds (LAIF) and from the City's registered investment advisor STIFEL.



ANALYSIS

As of June 30, 2022, the City's Cash and Investment portfolio balances at market value were \$22.9 million, an increase of 17 percent from the prior quarter. The investment portfolio consists primarily of CDs purchased at a maximum of \$250k, Government Bonds, and investments in the California Local Agency Investment Fund (LAIF).

LAIF interest rates have begun climbing back up from 25 basis points to 75 basis points at the end of the fourth quarter as the Treasury yields have increased. The weighted average rate of return on CDs was 2.66%, and the weighted average rate of return on the entire Portfolio is over 2 basis points (2.03%).

CHECKING AND INVESTMENT BALANCE

Portfolio	Q1	Q2	Q3	Q4	% Yield	
US Bank Checking Account	4,149,305	2,353,295	2,953,342	\$ 4,279,196	0.16%	*
Local Agency Investment Fund (LAIF)	12,938,679	12,946,558	10,954,086	10,963,909	0.75%	
Certificates of Deposit	3,564,402	3,786,081	4,199,670	6,829,805	2.66%	**
US Government Bonds	-	985,945	938,035	923,790	1.68%	
Total	5 20,652,386	\$ 20,071,879	\$ 19,045,133	\$ 22,996,700		
*Earni	ngs Allowance	** Weighted A	verage			
CAS US Governmen Bonds 4%		US Bank Checking Account 18% Local Agency Investment Fund (LAIF) 48%	CES			
	F	Y 21/22	Actual	Budget		
		Budget	6/30/22	Variance		
Interest Income - All	Funds \$	167,865 \$	6 137,488	\$ (30,377)	-	

The net investment income earned for the first quarter year was \$69,063, including Interest earned of \$137,488 and market value adjustments (Unrealized Gains) of \$206,551 as required by GASB 31. The daily change in the market is temporary, as the City mostly holds its CDs investments until maturity when they can be redeemed at par value.



INVESTMENT LIQUIDITY

Aging	Market	%
Interval	Value	Portfolio
< 30 Days	\$ 15,243,105	66%
31 days - 1 Year	1,988,431	9%
1 - 2 years	2,182,759	9%
2 - 4 Years	2,132,462	9%
4 - 5 Years	1,449,944	6%
	\$ 22,996,700	

The Portfolio is highly liquid, with 66% available within 30 days and 9% within one year.

HISTORICAL RATE TREND

The graph below depicts the historical interest rate trend for the entire Portfolio and certificates of deposits.



Investment in Local Agency Investment Fund (LAIF)

The City is a voluntary participant in the California Local Agency Investment Fund (LAIF), which is regulated by the California Government Code Section under the oversight of the Local Investment Advisory Board (Board). The Board consists of five members as designated by state statute and is chaired by the State Treasurer, responsible for the day-to-day administration of LAIF.



Investment in Certificates of Deposits

Uslding	DerVelue			Maturity
Holding	Par Value	Market Value	Est. Yield	Date
Commenity Capital	249,000	249,433	3.12%	08/15/22
Farmers State Bank Ind	247,000	247,296	2.33%	09/19/22
Mountain America Fed Credit Union	249,000	249,411	2.38%	11/30/22
American Express BK	247,000	247,514	2.43%	12/05/22
Knoxville TVA	249,000	249,286	2.37%	01/26/23
Belmont Savings Bank	248,000	248,625	2.66%	02/28/23
Citibank	246,000	246,785	2.85%	04/11/23
First Tech Federal Credit Union	249,000	250,081	3.18%	06/14/23
Goldman Sachs	245,000	246,156	3.27%	08/15/23
Jefferson Financial Credit Union	246,000	247,097	3.27%	10/19/23
State Bank of India	249,000	234,675	0.79%	10/28/24
Synchrony Bank	249,000	234,508	0.74%	10/24/24
Lafayette Federal Credit Union	249,000	246,966	3.02%	12/16/24
Barclays Bank	247,000	236,354	1.74%	03/17/25
Live Oak Banking Co	247,000	246,669	3.08%	05/23/25
Commexus Credit Union	249,000	246,308	3.03%	05/27/25
Morgan Stanley PVT	246,000	244,025	3.13%	05/27/25
MeriTrust Credit Union	249,000	249,000	3.35%	07/05/25
Bankers Bank	249,000	244,030	2.81%	11/06/25
True Sky Fedl	248,000	232,011	1.51%	02/04/26
Beal Bank	247,000	237,382	2.28%	04/01/26
Baxter Credit Union	249,000	246,249	3.08%	06/22/26
Greenstate Credit Union	249,000	234,361	2.18%	03/01/27
Capital One NA	246,000	241,806	3.10%	05/04/27
Capital One Bank	246,000	241,806	3.10%	05/04/27
Numerica Credit Union	249,000	245,250	3.15%	05/04/27
Discover Bank	246,000	243,375	3.23%	05/19/27
Morgan Stanley Bank	246,000	243,346	3.23%	05/26/27
Total Cerficates of Deposit	\$ 6,935,000	\$ 6,829,805		



Contracts - \$25,000 & Under

April 1, 2022 – June 30, 2022

_			Not to Exceed	_
Date	Consultant/ Contractor	Project	Amount	Term
4/4/2022	PYRO SPECTACULARS NORTH. INC.	Independence Day	\$19,500.00	4/15/2022 –
	5301 Lang Avenue	fireworks		7/3/2022
	McClellan, CA 95652			
4/8/2022	GRANICUS	Video encoding, live cast,	\$8,468.00	4/8/2022 –
	408 Saint Peter St., Suite 600	and ClearCaster software		4/29/2022
	Saint Paul, MN 55102			
4/18/2022	SHN CONSULTING ENGINEERS	Construction support	\$25,000.00	4/18/2022 -
	335 S. Main Street	services for CDBG-funded		8/31/2023
	Willits, CA 95490	Parents and Friends		
		Cypress Street Project		
4/27/2022	METROPOLITAN PLANNING GROUP	Environmental consulting	\$5,000.00	4/27/2022 –
	51 E. Campbell Avenue #1247	and input on CEQA		9/30/2023
	Campbell, CA 95009	determinations		
5/3/2022	JACOBSZOON & ASSOCIATES, INC.	Biological and botanical	\$6,600.00	5/3/2022 –
	117 Clara Avenue	assessment and report for		9/30/2022
	Ukiah, CA 95482	860 Hazelwood Street		
6/10/2022	COLANTUONO, HIGHSMITH, WHATLEY	Draft transactions and use	\$25,000.00	6/10/2022 -
	420 Sierra College Drive, Suite 140	tax ordinance		Completion
	Grass Valley, CA 95945-5091			
6/13/2022	SUPERIOR PUMP & DRILLING	Water Well at C.V. Starr	\$14,732.00	6/13/2022 –
	1251 N. Main Street	Center		12/31/2024
	Fort Bragg, CA 95437			
6/16/2022	KNORR SYSTEMS, INC.	Replacement of C.V. Starr	\$15,996.44	6/16/2022 –
	2221 S. Standard Avenue	Center's BECS Automated		12/31/2022
	Santa Ana, CA 92707	Chemical Controller		
6/22/2022	SYDNEY M. WOOLLARD, MAI, SRPA	Appraisal of property at	\$4,000.00	6/22/2022 –
	19140 Pacific Drive	30900 West Highway 20		10/31/2022
	Fort Bragg, CA 95437	and 19671 Summers Lane		
6/22/2022	MARIE JONES CONSULTING	Planning and	\$6,120.00	\$6/22/2022 –
	16312 Old Caspar RR	environmental review for		9/30/2024
	Fort Bragg, CA 95437	1280 N. Main Street		
6/27/2022	STANLEY ACCESS TECHNOLOGIES	Installation of Two M-	\$6,912.00	6/27/2022 –
	1312 Dupont Court	Force Operator Headers		8/31/2022
	Manteca, CA 95336	for Swing Doors at C.V.		
		Starr Center		



PW Contract Change Orders Approved by City Manager (not CC)

April through June 2022

Date	Project Name & Contractor	Change Order No. and Description	Amount
06/15/2022	2022 Streets Project; R.E.Y. Engineers, Inc.	CCO #2: develop 30% design and cost estimate to extend Hazelwood Street	\$6,500.00
June 2022	Pyro Spectaculars North, Inc.	CCO #1: Increase to insurance cost for 2022 Firework Event	\$3,000.00

Bank Reconciliation

Board Audit

User:	iwhippy
Printed:	08/03/2022 - 5:29PM
Date Range:	04/01/2022 - 06/30/2022
Systems:	'AP'



Check No.	Vendor/Employee	Transaction Description	Date	Amount
Fund: 110 General I Department: 0000	Fund			
9949	CALIFORNIA INTERGOVERNMEN'	VSP Wilder March 2022	04/05/2022	90,148.52
9968	Moba Events	LP Refund	04/08/2022	100.50
9977	UNITED STATES POSTAL SERVICE	Prepaid Postage for City Hall and PD	04/08/2022	3,600.00
9999	RICHARD D. JONES APLC	Code Enforcement	04/15/2022	202.50
10004	MENDOCINO COAST HOSPITALIT	Winter Shelter	04/15/2022	1,200.00
10008	MOTEL 6 FORT BRAGG	Winter Shelter March 2022	04/15/2022	1,750.32
10012	PACIFIC GAS & ELECTRIC CO.	Acct#0783031547-4 Serv. 02/18/22-05	04/15/2022	176.14
10037	CALIFORNIA INTERGOVERNMEN'	EAP - May 2022	04/19/2022	184.60
10054	MOTEL 6 FORT BRAGG	Winter Shelter 04/01/22 - 04/15/22	04/22/2022	4,959.24
10071	ALTERNITY GROUP	Life May 2022	04/29/2022	1,026.07
10072	CALIFORNIA INTERGOVERNMEN'	VSP May 2022	04/29/2022	84,990.72
10075	ISOLVED BENEFIT SOLUTIONS	FSA March 2022	04/29/2022	73.50
10076	MYERS-STEVENS TOOHEY & CO.,]	PD LTD May 2022	04/29/2022	297.00
10135	MOTEL 6 FORT BRAGG	Winter Shelter April 16-30, 2022- (Fin	05/06/2022	3,646.50
10162	RINEHART DISTRIBUTING INC.	Refund for overpaid BP # 22-16	05/12/2022	110.00
10191	CHRISTINE CHURCHILL	Est. TOT & Penalties exceed actual an	05/20/2022	2,995.05
10202	RICHARD D. JONES APLC	Code Enforcement	05/20/2022	270.00
10209	PACIFIC GAS & ELECTRIC CO.	Acct #0783031547-4 03/22/22-04/20/	05/20/2022	192.78
10219	ALTERNITY GROUP	Life Ins WORD RETRO May 2022	05/27/2022	1,083.26
10221	CALIFORNIA INTERGOVERNMEN	EAP JUne 2022 Count = 63	05/27/2022	178.92
10232	CV STARR COMMUNITY CENTER	Refund for overpayment on USBank S	05/27/2022	6,064.65
10319	FORT BRAGG POLICE ASSN.	FBPA dues	06/15/2022	800.00
10348	MENDOCINO FILM FESTIVAL	Deposit Refund for Equipment Return	06/17/2022	528.00
10382	RICHARD D. JONES APLC	575 S Whipple St	06/24/2022	22.50
10392	REMIF INSURANCE-EAP	Feb 2022 EAP PR Batch 102.01.2022	06/24/2022	181.76
10398	AFLAC	AFLAC	06/28/2022	1,305.54
20220402	EMPOWER Retirement	Def Comp PR Batch 101.04.2022	04/04/2022	3,330.00
20220416	CA PUBLIC EMPLOYEES RETIREM		04/15/2022	8,451.54
20220417	CA PUBLIC EMPLOYEES RETIREM		04/15/2022	11,386.27
20220418	CA PUBLIC EMPLOYEES RETIREM	-	04/15/2022	2,625.00
20220419	CA PUBLIC EMPLOYEES RETIREM		04/15/2022	5,575.49
20220420	UNITED STATES TREASURY	Fed PR Taxes PR Batch 102.04.2022	04/15/2022	46,811.17
20220430	UNITED STATES TREASURY	PR Tax PR Batch 103.04.2022	04/29/2022	43,985.02
20220433	CA PUBLIC EMPLOYEES RETIREM		05/11/2022	5,638.89
20220434	CA PUBLIC EMPLOYEES RETIREM		05/11/2022	11,360.32
20220435	CA PUBLIC EMPLOYEES RETIREM		05/11/2022	7,981.73
20220436	CA PUBLIC EMPLOYEES RETIREM		05/11/2022	2,560.83
20220516	CA PUBLIC EMPLOYEES RETIREM		05/16/2022	7,384.39
20220517	CA PUBLIC EMPLOYEES RETIREM		05/16/2022	11,352.21
20220518	CA PUBLIC EMPLOYEES RETIREM		05/16/2022	5,605.61
20220519	CA PUBLIC EMPLOYEES RETIREM	5 5	05/16/2022	2,581.50
20220520	UNITED STATES TREASURY	PR Taxes 05-13-2022	05/16/2022	41,499.19
20220521	EMPLOYMENT DEVELOPMENT DI		05/17/2022	6,700.88
20220522	EMPLOYMENT DEVELOPMENT DI		05/17/2022	1,437.23
20220532	EMPOWER Retirement	Def Comp PR Batch 102.05.2022	05/27/2022	3,355.00
20220611	UNITED STATES TREASURY	PR 101.06.2022	06/14/2022	38,187.68
20220630	EMPLOYMENT DEVELOPMENT DI		06/24/2022	6,251.33
20220631	EMPLOYMENT DEVELOPMENT DI		06/24/2022	1,272.45
20220635	CA PUBLIC EMPLOYEES RETIREM	5 5 5	06/27/2022	400.98
20220636	CA PUBLIC EMPLOYEES RETIREM	PERS Adj for Police Holiday Pay	06/27/2022	2,892.06

Check No.	Vendor/Employee	Transaction Description	Date	Amount
20220637	CA PUBLIC EMPLOYEES RETIREM	PERS Adj for Police Holiday Pay	06/27/2022	5,501.11
		Total for Department: 0000		490,215.95
Department: 4110 C	City Council			
9933	LINDY PETERS	Travel Reimbursement- Ukiah RT & L	04/01/2022	82.86
9983	CALIFORNIA INTERGOVERNMEN'	City Council-WC Q4 Contribution FY	04/15/2022	86.94
10024	TESS ALBIN-SMITH	Travel Reimbursement- Confrence-Yo	04/15/2022	1,182.63
10134	JESSICA MORSELL-HAYE	Travel Reimbursement- Yosemite Poli	05/06/2022	1,490.71
10237	HARVEST MARKET	CM Meeting	05/27/2022	278.10
10262	ARTS COUNCIL OF MENDOCINO C		06/03/2022	15,475.00
10343	LEAGUE OF CALIFORNIA CITIES	Redwood Empire Division Mtg (05/00	06/17/2022	55.00
		Total for Department: 4110 City	Council	18,651.24
Department: 4130 G	City Manager			
9917	BRUCE ANDERSON	Online advertising	04/01/2022	144.96
9943	THE COAST KOZT-FM	broadcast 03/31/22 to 04/07/22	04/01/2022	200.00
9956	BRUCE ANDERSON	Recruitment	04/08/2022	21.00
9983		Admin-WC Q4 Contribution FY21	04/15/2022	1,738.80
9984	CALIFORNIA NEWSPAPERS PARTN	HR- Recruitment	04/15/2022	473.01
9999	RICHARD D. JONES APLC	Attorney Fees	04/15/2022	16,172.64
10001	JUNE LEMOS	Travel Reimbursement- City Clerks of	04/15/2022	301.95
10009	OCCU-MED, LTD.	Pre Employment Medical- J.Archimed	04/15/2022	1,547.09
10021	David Spaur	Travel Reim- Meeting League of Citie	04/15/2022	140.66
10025	THE COAST KOZT-FM	Recruitment- IT Admin Opening	04/15/2022	60.00
10048	CALIFORNIA NEWSPAPERS PARTN	-	04/22/2022	3,833.98
10055	PECKHAM & MCKENNEY	City of FB Professional Fee Retainer I	04/22/2022	18,000.00
10092	RICHARD D. JONES APLC	Mendocino RR	04/29/2022	10,000.00
10096	OCCU-MED, LTD.	Pre Employment- C.Word CSO	04/29/2022	942.00
10130 10131	Kevin Kearney LIEBERT, CASSIDY, WHITMORE	Travel Expense Reimbursement- Inter Legal Services Matter # FO287-00005	05/06/2022 05/06/2022	814.00 2,265.00
10190	CALIFORNIA NEWSPAPERS PARTN	Ukiah Daily Journal Acct #2114123- F	05/20/2022	546.70
10202	RICHARD D. JONES APLC	Mendocino RR	05/20/2022	10,952.00
10202	JOSEPH KERBY	Reimburse candidate's travel expenses	05/20/2022	1,564.00
10203	REGIONAL GOVERNMENT SERVIC		05/20/2022	3,810.10
10212	THE COAST KOZT-FM	Job Opening Anouncement April 2022	05/20/2022	40.00
10238	RICHARD D. JONES APLC	Mendocino RR	05/27/2022	10,000.00
10239	LEAGUE OF CA CITIES	Membership dues for Redwod Empire	05/27/2022	165.00
10296	PECKHAM & MCKENNEY	Recruitment Services for the Position (06/10/2022	9,000.00
10333	STATE OF CALIFORNIA DOJ	HR- Fingerprint APPS/FBI	06/17/2022	81.00
10334	CALIFORNIA NEWSPAPERS PARTN	Ukiah Daily Journal- Ref #000666463	06/17/2022	2,732.76
10350	OCCU-MED, LTD.	Exam-J.Ford	06/17/2022	320.81
10356	THE COAST KOZT-FM	Gov Acct 1 & Treatment Plant Emp-A	06/17/2022	200.00
10382	RICHARD D. JONES APLC	Mendocino RR	06/24/2022	32,413.00
10384	KUTAK ROCK LLP	Legal Services & Support to acquire &	06/24/2022	23,480.11
10396	THE COAST KOZT-FM	GOVERNMENT ACCT 1	06/24/2022	200.00
10414	FEDERAL EXPRESS CORP	DELIVERED 6/4/22 - CITY CLERK	06/30/2022	196.21
10420	LIEBERT, CASSIDY, WHITMORE	FOR PROFESSIONAL SERVICES R	06/30/2022	909.00
Department: 4150 F	Finance	Total for Department: 4130 City	Manager	153,265.78
•		Ein WC OA Contribution EV21	04/15/2022	1 2 () ()
9983	CALIFORNIA INTERGOVERNMEN	-	04/15/2022	1,260.63
10080 10087	LAURA BIANCHI LIMBIRD	Tableau Training Sprinkbrook	04/29/2022	900.00
10087	GARDA CL WEST, INC SURETY AUTHORITY INC	City Hall \$50k bond Isaac treasures- Reissue cho	04/29/2022 04/29/2022	525.50 265.00
10103	LAURA BIANCHI LIMBIRD	Refund for Standing Desk	04/29/2022 05/06/2022	762.13
10121	GARDA CL WEST, INC	Client #683973- Srvc April 2022- 04/2	05/20/2022	538.62
10198	FBHS SAFE & SOBER	check reissue fee	05/20/2022	-42.00
10274	GARDA CL WEST, INC	Client #683973 June 2022 Services	06/10/2022	-42.00

Check No.	Vendor/Employee	Transaction Description	Date	Amount
10349	MUNISERVICES, LLC	Suta Services/District Tax	06/17/2022	547.69
10412	DAVID WELLHOUSE & ASSOCIATI	PREPARATION & FILING OF STAT	06/30/2022	1,200.00
20220410	CA PUBLIC EMPLOYEES RETIREM	2022 Replacement Benefit C. Jackson.	04/05/2022	300.87
		Total for Department: 4150 Fina	nce	6,789.70
Department: 4190	Non-departmental			
9920	BARTEL ASSOCIATES, LLC	Funding Valuation period 01/01/22 to (04/01/2022	5,265.00
9930	MENDO LITHO	#10 no window w/o indicia	04/01/2022	516.87
9932	(**USE ODP Business instead) OFFIC		04/01/2022	125.13
9942	SUBURBAN PROPANE L.P.	Acct#1426-185571 City Hall	04/01/2022	218.51
9944	TOSHIBA AMERICA BUSINESS SOI		04/01/2022	2,406.60
9945	VERIZON BUSINESS	PW- 02/18/22-03/18/22	04/01/2022	666.31
9949	CALIFORNIA INTERGOVERNMEN'	*	04/05/2022	20,593.20
9957	ARAMARK UNIFORM SERVICES, I	•	04/08/2022	38.42
9961 9981	DEEP VALLEY SECURITY BETHANY BREWER	Quarterly Monitoring- Period Covered City Hall- Workplace Wellness Program	04/08/2022 04/15/2022	480.00 550.00
10002	MCA DIRECT	Office Supplies	04/15/2022	118.72
10002	(**USE ODP Business instead) OFFIC	11	04/15/2022	62.09
10010	PACIFIC GAS & ELECTRIC CO.	Acct#9377500806-8 Guest House Srv	04/15/2022	4,247.55
10012	QUILL CORPORATION	Supplies	04/15/2022	168.65
10034	RHOADS AUTO PARTS INC	Minimum svc charge	04/15/2022	1.00
10036	AMWINS GROUP BENEFITS INC	Retiree Medical May 2022	04/19/2022	10,224.00
10044	AT&T CALNET	Acct#9391053102 Srvcs 03/11/22-04/	04/22/2022	19.41
10049	Marissa Colombi	Graffiti Removal Reimbursement for 5	04/22/2022	75.00
10051	INTEGRITY SHRED	City Hall Shred	04/22/2022	60.00
10057	QUADIENT LEASING USA, INC	City Hall Postage machine lease	04/22/2022	830.30
10058	QUILL CORPORATION	Office Supplies	04/22/2022	71.80
10063	SUBURBAN PROPANE L.P.	Acct#1426-185571 City Hall Propane	04/22/2022	508.84
10072	CALIFORNIA INTERGOVERNMEN	Retiree Dental May 2022	04/29/2022	20,593.20
10079	AT&T CALNET	Acct #9391053103 - City Hall 03/13/2	04/29/2022	604.90
10094	MENDO LITHO	City Hall- #10 Windows/ No Indicia	04/29/2022	529.96
10095	METROPOLITAN PLANNING GROU		04/29/2022	1,117.50
10097	(**USE ODP Business instead) OFFIC	**	04/29/2022	48.29
10104	SUBURBAN PROPANE L.P.	Acct #1426-185571 City Hall Propane	04/29/2022	717.02
10106	VERIZON BUSINESS	Acct #942334932-00002 Public Works	04/29/2022	665.09
10111	RHOADS AUTO PARTS INC	Minimum svc charge	05/09/2022	1.00
10112 10121	ROSSI'S BLDG MATERIALS	OJ GAFFITI - GAL PAINT (GREEN)	05/09/2022	92.61 15.10
10121	LAURA BIANCHI LIMBIRD TOSHIBA AMERICA BUSINESS SOI	Refund for Beanbag wrist rest	05/06/2022 05/06/2022	1,681.55
10143	BETHANY BREWER	Personal training for CH	05/12/2022	400.00
10153	JULI MORTENSEN	Drings for ERC Fiesta 5/4/22 (Beveras	05/12/2022	23.49
10164	SUBURBAN PROPANE L.P.	City Hall Propane	05/12/2022	388.44
10167	TOSHIBA AMERICA BUSINESS SOI	• •	05/12/2022	611.59
10187	ARAMARK UNIFORM SERVICES, I		05/20/2022	38.42
10188	AT&T CALNET	Acct #9391053102- Serv 04/11/22-05/	05/20/2022	19.33
10201	INTEGRITY SHRED	City Hall shredding	05/20/2022	60.00
10209	PACIFIC GAS & ELECTRIC CO.	Acct #0783031547-4 03/22/22-04/20/	05/20/2022	4,548.05
10217	WHISPERING PINES WATER	City Hall Water	05/20/2022	146.50
10219	ALTERNITY GROUP	LTD RETRO premium Moreno, O'Nea	05/27/2022	8.60
10220	AMWINS GROUP BENEFITS INC	Retiree Med June 2022	05/27/2022	10,224.00
10227	AT&T CALNET	Acct #9391053103 City Hall 04/13/22	05/27/2022	612.80
10233	DKF SOLUTIONS GROUP LLC	Monthly Subscription fee for May and	05/27/2022	1,050.00
10245	QUILL CORPORATION	City Hall -Supplies	05/27/2022	206.77
10249	THE RENTAL PLACE	ERC May 2022 Event	05/27/2022	60.00
10254	SUBURBAN PROPANE L.P.	Acct #1426-185571- City Hall	05/27/2022	492.00
10264	AMAZON CAPITAL SERVICES	Office Supplies	06/10/2022	51.72
10269	BETHANY BREWER	City Hall- Workplace Wellness Progra	06/10/2022	350.00
10288	COUNTY OF MENDOCINO AUDITC		06/10/2022	3,384.28
10291	ODP BUSINESS SOLUTIONS LLC	Office Supplies	06/10/2022	458.08
10311 10315	TOSHIBA AMERICA BUSINESS SOI VERIZON BUSINESS	PW-Services 04/19/22-05/18/22	06/10/2022 06/10/2022	1,681.55 1,409.68
10315	ARAMARK UNIFORM SERVICES, I		06/17/2022	38.42
10550	ANADIANE UNITONIO SERVICES, I	More #7571+1000- City Hall- Mais	00/1//2022	30.42

Check No.	Vendor/Employee	Transaction Description	Date	Amoun
10352	ODP BUSINESS SOLUTIONS LLC	Office Supplies	06/17/2022	92.0
.0353	PACIFIC GAS & ELECTRIC CO.	Acct #9377500806-8 Guest House Srv	06/17/2022	167.4
0371	AT&T CALNET	CH Phone lines 5/13-6/12/22	06/24/2022	627.9
0395	SUBURBAN PROPANE L.P.	CH Propane	06/24/2022	242.6
0421	MENDO LITHO	2,500 #10'S ENVELOPES W/ WINDO	06/30/2022	456.6
.0425	ODP BUSINESS SOLUTIONS LLC	GEN OFFICE SUPPLIES	06/30/2022	212.9
.0431	VERIZON BUSINESS	PUB WORKS CELL- 5/19/22-6/18/22	06/30/2022	703.0
20220619	EMPLOYMENT DEVELOPMENT DI		06/14/2022	487.4
		Total for Department: 4190 Non	-departmental	102,567.5
epartment: 4200 I	Police - Operations			
918	AT&T CALNET	PD-Tipster Line 02/11/22 to 03/10/22	04/01/2022	43.4
9922	STATE OF CALIFORNIA DOJ	PD- Blood Alchol Analysis Feb 2022	04/01/2022	700.0
9924	DATA TICKET, INC.	Citation Processing Feb 2022	04/01/2022	296.7
926	FORT BRAGG ADVOCATE NEWS-S	PD subscription renewal for 52 weeks	04/01/2022	145.6
929	KATELYN HOLAWAY	Travel Advance-Initial CPR Class 04/(04/01/2022	209.4
934	QUILL CORPORATION	PD-Supplies	04/01/2022	217.4
945	VERIZON BUSINESS	PD- 02/18/22-03/18/22	04/01/2022	666.3
947	Carson Word	Travel Advance- Initial CPR Class Eur	04/01/2022	209.4
967	MENDO MILL & LUMBER CO	PD-supplies	04/08/2022	74.5
972	QUADIENT LEASING USA, INC	PD- Lease 05/01/22 to 07/31/22	04/08/2022	419.4
974	SANTA ROSA JUNIOR COLLEGE	EVOC TRAINING- J.SHAW	04/08/2022	236.5
982	STATE OF CALIFORNIA DOJ	PD- fingerprints/Cust of Rcrds/Child A	04/15/2022	1,439.0
983	CALIFORNIA INTERGOVERNMEN'	-	04/15/2022	22,126.2
986	COLLEGE OF THE REDWOODS	Academy Enrollment Fees- T.Baker, I	04/15/2022	2,882.0
988	DASH MEDICAL GLOVES INC.	PD- gloves	04/15/2022	558.2
991	JAROD FRANK	Travel Reimbursement- Modified Vehi	04/15/2022	194.0
996	IMAGE SALES, INC.	PD- ID Card Production	04/15/2022	21.7
997	INTEGRITY SHRED	PD Shred	04/15/2022	60.0
0003	MENDOCINO AUTOMOTIVE TOWN	PD- Tow to FBPD Chevy Bolt yr 2021	04/15/2022	285.0
0005	MENDOCINO COAST HUMANE SO	Animal Service Contract for the month	04/15/2022	2,625.0
0007	MIKE'S CLASSIC CAR WASH	PD Car Wash Jan-March 2022	04/15/2022	141.0
0018	JOSEPH SHAW	Travel Reimbursement- Field Training	04/15/2022	857.5
0029	Carson Word	Travel Reimbursement- PC 832 Arrest	04/15/2022	1,171.4
0044	AT&T CALNET	Acct#9391053102 Srvcs 03/11/22-04/2	04/22/2022	771.5
0058	QUILL CORPORATION	PD- Office Supplies	04/22/2022	174.1
0061	SANTA ROSA JUNIOR COLLEGE	AJ 351 Driver Trainingfor Lopez & W	04/22/2022	473.0
0063	SUBURBAN PROPANE L.P.	Acct #1426-185589 PD Propane	04/22/2022	932.8
0068	WEST PUBLISHING CORPORATION	*	04/22/2022	225.7
0069	WHISPERING PINES WATER	PD Water	04/22/2022	68.0
0079	AT&T CALNET	Acct #9391053103 - PD 03/13/22-04/1	04/29/2022	577.0
0091			04/29/2022	21.9
0091	IMAGE SALES, INC. MENDO LITHO	PD- Badges for Charles P Gilchrist PD- business cards for Ferris & Zavala		21.9 167.6
			04/29/2022	
0101	SPORT CHRYSLER JEEP DODGE	2018 Chrysler Pacifica Van for Social	04/29/2022	44,996.0
0103	STERICYCLE	PD Steri Safe Compliance Solutions	04/29/2022	157.6
0106	VERIZON BUSINESS	Acct #942334932-00002 PD	04/29/2022	665.0
0119	ALL IN ONE AUTO REPAIR & TOW		05/06/2022	800.0
0125	STATE OF CALIFORNIA DOJ	PD- Blood Alcohol Analysis	05/06/2022	560.0
0127	DATA TICKET, INC.	Citation Processing- March 2022	05/06/2022	226.8
0135	MOTEL 6 FORT BRAGG	PD- FG2200512	05/06/2022	67.8
0138	Performa Labs Inc	Training	05/06/2022	4,400.0
0141	SANTA ROSA UNIFORM & CAREEI	Uniform for CSO Carson Word	05/06/2022	298.7
0144	CITY OF UKIAH	PD Dispatch Services Jan- March 2022	05/06/2022	185,293.7
0151	INTEGRITY SHRED	Doc Shredding	05/12/2022	60.0
0152	MENDOCINO COAST HUMANE SO	6	05/12/2022	2,625.0
0165	SYMBOL ARTS LLC	4 Badges w/customer seal - 35th anniv	05/12/2022	518.8
0188	AT&T CALNET	Acet #9391053102- Serv 04/11/22-05/	05/20/2022	19.3
0188	STATE OF CALIFORNIA DOJ	PD- Fingerprint Apps/FBI, 15/30 SRC	05/20/2022	508.0
0189			05/20/2022	168.6
	DATA TICKET, INC.	Citation Processing April 2022		
0194	MICHAEL DAVIS	Training for CSO Word for Firearm tra	05/20/2022	300.0
0200	IMAGE SALES, INC.	PD- ID Card Production- badge for C.	05/20/2022	21.9
0207	ORCA TOWING	PD TOW	05/20/2022	641.2

Check No.	Vendor/Employee	Transaction Description	Date	Amount
10210	QUILL CORPORATION	PD- supplies	05/20/2022	182.83
10215	RIPALOG, LLC	RIPALog Srvc base License/Annual St	05/20/2022	5,400.00
10216	WEST PUBLISHING CORPORATION	-	05/20/2022	225.75
10217	WHISPERING PINES WATER	PD Water	05/20/2022	28.00
10227	AT&T CALNET	Acct #9391053111 PD 04/13/22-05/12	05/27/2022	1,337.45
10229	STATE OF CALIFORNIA DOJ	Cust #215258- PD- Blood Alcohol Ana	05/27/2022	525.00
10240	MENDO LITHO	CRU Forms	05/27/2022	153.55
10244	QUADIENT LEASING USA, INC	PD- Lease 06/10/22 - 09/09/22	05/27/2022	138.88
10245	QUILL CORPORATION	PD -Supplies	05/27/2022	371.23
10251	SANTA ROSA JUNIOR COLLEGE	Enrollment Fee- AJ 355 PC 832 Arrest	05/27/2022	86.00
10253	STERICYCLE	PD- Steri Safe Compliance Solutions	05/27/2022	157.62
10254	SUBURBAN PROPANE L.P.	Acct #1426-185589 PD	05/27/2022	985.68
10261	STUART ZELLER	Refund for difference in Civil Court ap	05/27/2022	141.27
10267	RORY BEAK	Crisis Intervention Training, Oakland-	06/10/2022	1,095.28
10284	INTEGRITY SHRED	PD -Shred	06/10/2022	60.00
10297	PHOENIX FIRE DEFENCE	PD- Dry Chem.Extinguisher Annual S	06/10/2022	400.73
10299	QUILL CORPORATION	PD- Office Supplies- Ink	06/10/2022	66.61
10309	SYMBOL ARTS LLC	PD- Badge/35th Anniversary Batdge T	06/10/2022	150.65
10316	Carson Word	Travel Request/Advance-C.Word-PC §	06/10/2022	769.60
10332	BRAGGADOON SIGNS & GRAPHIC	PD- Care Response Unit Logo/Vehicle	06/17/2022	1,092.45
10333	STATE OF CALIFORNIA DOJ	PD- Fingerprints/Cust of Rcrds/Child	06/17/2022	1,298.00
10334	CALIFORNIA NEWSPAPERS PARTN	Ukiah Daily Journal- Ref #000666417	06/17/2022	599.01
10338	DATA TICKET, INC.	Citation Processing- May 2022	06/17/2022	54.21
10341	IMAGE SALES, INC.	PD- ID Card Production Badges for Fc	06/17/2022	21.99
10346	MENDO LITHO	PD- Business Cards- C.Word/A.Miles	06/17/2022	217.75
10359	WEST PUBLISHING CORPORATION	PD- Online/Software Subscription Cha	06/17/2022	225.75
10365	ROSSI'S BLDG MATERIALS	PD - RD carpet cleaner, rd spot and pr	06/22/2022	77.26
10371	AT&T CALNET	Phones	06/24/2022	1,309.24
10381	IMAGE SALES, INC.	Businses Cards	06/24/2022	46.50
10391	REMIF	WC & LIABILITY DEDUCTIBLE	06/24/2022	10,904.44
10405	AT&T CALNET	ACCT # 9391053106: 5/11/22-6/10/22	06/30/2022	43.18
10408	STATE OF CALIFORNIA DOJ	CUST# 215258- BLOOD ALCOHOL	06/30/2022	315.00
10411	DASH MEDICAL GLOVES INC.	BLACK NITRILE EXAM GLOVES:	06/30/2022	260.50
10422	MENDOCINO COAST HUMANE SO		06/30/2022	2,625.00
10431	VERIZON BUSINESS	POLICE DEPART CELL- 5/19/22-6/1	06/30/2022	703.01
		Total for Department: 4200 Polic	ce - Operations	313,390.43
Department: 4320 C	Community Development			
9965	MARIE JONES CONSULTING	Cannibas Ordiance, Tiny Homes	04/08/2022	6,078.00
9983	CALIFORNIA INTERGOVERNMEN		04/15/2022	869.40
10048	CALIFORNIA NEWSPAPERS PARTN		04/22/2022	490.23
10132	MARIE JONES CONSULTING	Cannabis Project	05/06/2022	3,000.00
10204	JOHN MALSOM LIVING TRUST	Refund-pre application withdrawn for	05/20/2022	238.00
10287	MARIE JONES CONSULTING	May 2022 Services	06/10/2022	2,580.00
10289	METROPOLITAN PLANNING GROU	-	06/10/2022	4,028.75
10334	CALIFORNIA NEWSPAPERS PARTN	-	06/17/2022	957.37
		Total for Department: 4320 Com	munity Developmen	18,241.75
Department: 4321				
10016	RANTALA HEATING & SHEET MEI	Custom Copper Ridge CAP	04/15/2022	190.02
10045	BRAGGADOON SIGNS & GRAPHIC		04/22/2022	255.17
10045	PYRO SPECTACULARS NORTH, IN		04/22/2022	1,500.00
10050	BRAGGADOON SIGNS & GRAPHIC		04/29/2022	673.25
10107	GRAINGER INC.	Cork Sheet	05/09/2022	334.99
10112	ROSSI'S BLDG MATERIALS	Street Kiosk - Plywood	05/09/2022	1,609.57
10112	BRAGGADOON SIGNS & GRAPHIC		05/12/2022	87.10
10140	CREATIVE THINKING	Creative Marketing Agency Services f	05/12/2022	27,841.46
10149	HIDDEN TREASURES T-SHIRT CON		05/20/2022	1,989.32
		Blue Economy Symposium	05/20/2022	1,989.32
10265 10272	DALEN ANDERSON GINA CONTOLINI	Blue Economy Symposium-presenter	06/10/2022	369.73

Check No.	Vendor/Employee	Transaction Description	Date	Amoun
10285	KW SALTWATER GRILL	Blue Symposium Event	06/10/2022	866.58
0344	KEVIN MARQUEZ JOHNSON	Blue Economy Symposieum Reimburs	06/17/2022	734.30
0365	ROSSI'S BLDG MATERIALS	down town - cdx plywood, con ht rw (06/22/2022	193.50
0376	GARY B FLEENER	BLUE ECONOMY TRAVEL REIMB	06/24/2022	283.93
0378	GOOD MORNING GRAPHICS	Printing	06/24/2022	808.94
.0379	DAVID GURNEY	First Friday Cafe Musicina	06/24/2022	50.00
		Total for Department: 4321		55,972.05
epartment: 4330 I	Engineering			
9983	CALIFORNIA INTERGOVERNMEN	CDD-WC Q4 Contribution FY21	04/15/2022	1,173.69
0137	CHANTELL O'NEAL	Communications Headset reimbursem	05/06/2022	39.96
		Total for Department: 4330 Engi	neering	1,213.65
Department: 4390 (Community Contributions			
9931	NOYO CENTER FOR MARINE SCIE	Measure AA/AB allocation for FY22 -	04/01/2022	15,000.00
		Total for Department: 4390 Com	munity Contribution	15,000.00
Department: 4392 I	Parks & Facilities			
9923	COAST HARDWARE & RADIO SHA	USB CABLE	04/01/2022	21.76
946	WAXIE SANITARY SUPPLY	PW- Costal Trail - Mil Black Max	04/01/2022	1,785.62
985		PW- Counterweight Pole/Flagpole	04/15/2022	532.70
0030	GRAINGER INC.	braided halyard, white	04/15/2022	88.79
0035	ROSSI'S BLDG MATERIALS	Parks - latex gloves, pliers, windex	04/15/2022	146.90
0107	GRAINGER INC.	SNAP HOOK	05/09/2022	20.19
0109	MENDO MILL & LUMBER CO	Reacher graber tool	05/09/2022	71.33
0112	ROSSI'S BLDG MATERIALS	PARK - TRAP HAV A HART, KARS	05/09/2022	61.47
0154	NORVELL'S	Gal N12274 Platinum	05/12/2022	67.22
0161	THE RENTAL PLACE	Boomlife rental	05/12/2022	218.40
0226	AMAZON CAPITAL SERVICES	Ditch Mower	05/27/2022	1,995.68
0242	CHANTELL O'NEAL	Supplies for Playground table park pro	05/27/2022	24.80
0250	ROSS RECREATION EQUIP CO. INC	PW- supplies	05/27/2022	1,287.95
0303	THE RENTAL PLACE	PW- late fee	06/10/2022	-33.69
0360	GRAINGER INC.	Valencia - Low voltage wall plate, whi	06/22/2022	38.14
0361	HARE CREEK NURSERY & POWER	Flowers & potting soil	06/22/2022	70.81
.0365	ROSSI'S BLDG MATERIALS	Pomo Park - handsplit rails & posts	06/22/2022	832.49
		Total for Department: 4392 Parks	s & Facilities	7,230.62
Department: 4520 S	Street Maintenance			
9969	PACIFIC GAS & ELECTRIC CO STR	Acct #7607664068-9 St.Lights 02/15/2	04/08/2022	1,734.50
9979	AKEFF CONSTRUCTION SERVICES	÷.	04/15/2022	6,900.00
0035	ROSSI'S BLDG MATERIALS	Ride away - quik link, bolt cutter	04/15/2022	32.89
0157	PACIFIC GAS & ELECTRIC CO STR	Street Lights 03-17-22-04-15-22	05/12/2022	7,770.16
0294	PACIFIC GAS & ELECTRIC CO STR	Acct #7607664068-9 Street Lights 04/	06/10/2022	8,017.90
0387	MENDOCINO COUNCIL OF GOVER	Add Alley Pavement Index to Streets (06/24/2022	11,187.00
0426	PACIFIC GAS & ELECTRIC CO STR	STREET LIGHTS ACCT#760766406	06/30/2022	6,269.35
		Total for Department: 4520 Stree	et Maintenance	41,911.80
Department: 4522 S	Streets-Storm Drains			
10360	GRAINGER INC.	Fire extinguisher, water	06/22/2022	149.79
		Total for Department: 4522 Stree	ets-Storm Drains	149.79
Department: 4570 G	Corporation Yard			
9932	(**USE ODP Business instead) OFFIC	**	04/01/2022	169.44
9938	EZRA RINESMITH	DMV Comercial permit	04/01/2022	50.00
9940	SOLID WASTES OF WILLITS, INC	Disposal of metals and APP	04/01/2022	50.88

Check No.	Vendor/Employee	Transaction Description	Date	Amoun
9957	ARAMARK UNIFORM SERVICES, I	PW-Uniforms	04/08/2022	694.52
9983	CALIFORNIA INTERGOVERNMEN'	Engineering-WC Q4 Contribution FY2	04/15/2022	5,129.46
10020	SOLID WASTES OF WILLITS, INC	Cust#33-411065-0 Disposal	04/15/2022	167.13
10035	ROSSI'S BLDG MATERIALS	Safety - wkhrse jn ind bl	04/15/2022	32.32
10078	Justin Archimede	Boot Cost Reimbursement	04/29/2022	250.00
10090	HAYWIRE, INC	2XL Grundens WW HI Vis	04/29/2022	255.86
10112	ROSSI'S BLDG MATERIALS	ACRYLIC	05/09/2022	-33.30
10187	ARAMARK UNIFORM SERVICES, I	Acct #939141000 April 2022 Services	05/20/2022	437.77
10282	ALFREDO HUERTA	Boot Cost Reimbursement-A.Huerta	06/10/2022	185.05
10305	SOLID WASTES OF WILLITS, INC	PW- Waste Disposal of Metals	06/10/2022	18.18
10330	ARAMARK UNIFORM SERVICES, I	Acct #939141000- Public Works- Mate	06/17/2022	508.62
10342	JIFFY's TRUCK RENTAL	truck Driving class-E.Rhineshmith	06/17/2022	1,695.00
10360	GRAINGER INC.	vest black (XL, 2XL)	06/22/2022	421.82
10391	REMIF	WC & LIABILITY DEDUCTIBLE	06/24/2022	96.29
		Total for Department: 4570 Corp	poration Yard	10,129.04
Department: 4840	Traffic Safety			
10012	PACIFIC GAS & ELECTRIC CO.	Acct#0783031547-4 Serv. 02/18/22-03	04/15/2022	550.57
10110	PACE SUPPLY CORP. 03381-00	USA - MARKING PAINT WHITE	05/09/2022	95.03
10112	ROSSI'S BLDG MATERIALS	DOWNTOWN - DRILL BIT, HWH C	05/09/2022	89.99
10209	PACIFIC GAS & ELECTRIC CO.	Acct #0783031547-4 03/22/22-04/20/	05/20/2022	558.34
10317	ZUMAR INDUSTRIES INC	PW-Equipment	06/10/2022	2,868.05
10353	PACIFIC GAS & ELECTRIC CO.	Acct #9065437985-9 Signal Main @ I	06/17/2022	130.52
10362	MENDO MILL & LUMBER CO	Marking paint (red)	06/22/2022	8.20
10365	ROSSI'S BLDG MATERIALS	Traffic and safety - punch pin kei	06/22/2022	19.59
		T 1 2 D 1 4 40 T 2	Fig. Sofatz	4,320.35
		Total for Department: 4840 Traf	ne safety	.,

Check No.	Vendor/Employee	Transaction Description	Date	Amount
Fund: 117 Housing T Department: 0000	rust Fund			
10252 10393	SHN CONSULTING ENGINEERS SHN CONSULTING ENGINEERS	City of FB Free ADU Prgm-Building F CITY OF FORT BRAGG FREE ADU	05/27/2022 06/24/2022	500.00 500.00
		Total for Department: 0000		1,000.00
		Total for Fund:117 Housing Tr	ıst Fund	1,000.00

Check No.	Vendor/Employee	Transaction Description	Date	Amount
Fund: 119 Develo	pment Projects Fund			
Department: 0000	1			
576	RICHARD D. JONES APLC	Kashiwada	04/15/2022	80.88
577	CALIFORNIA NEWSPAPERS PARTN	Acct#2114123- Ref #0006655890 The	04/22/2022	544.13
578	METROPOLITAN PLANNING GROU	Professional Services through 03/31/22	04/29/2022	110.00
579	HELIX Environmental Planning	Professional Service through April 24,	05/06/2022	2,963.75
580	MARIE JONES CONSULTING	CONSULTING FEES Transfer Station	05/06/2022	2,598.00
581	RICHARD D. JONES APLC	Kashiwada	05/20/2022	22.50
582	HELIX Environmental Planning	Professional Services through May 20.	06/10/2022	4,146.25
583	MARIE JONES CONSULTING	Services May 2022	06/10/2022	4,560.00
584	CALIFORNIA NEWSPAPERS PARTN	Ukiah Daily Journal Ref #0006668826	06/17/2022	313.13
10397	HUGO FLORES	DDA REFUND ACCOUTN BALANC	06/27/2022	198.59
		Total for Department: 0000		15,537.23
		Total for Fund:119 Development	t Projects Fund	15,537.23

Check No.	Vendor/Employee	Transaction Description	Date	Amount
Fund: 125 St Mar Department: 000	ndated Disab Access Fee 0			
9968	Moba Events	LP Refund	04/08/2022	4.00
		Total for Dep	partment: 0000	4.00
		Total for Fun	d:125 St Mandated Disab Access Fee	4.00

Check No.	Vendor/Employee	Transaction Description	Date	Amount
Fund: 167 Police A	Asset Seizure Revenue			
Department: 4215	State Asset Forfeiture			
9960	BETHANY BREWER	PD- Workplace Wellness Program	04/08/2022	750.00
10124	BETHANY BREWER	PD- Work place wellness program	05/06/2022	600.00
10269	BETHANY BREWER	PD Workplace Wellness Program	06/10/2022	800.00
10347	MENDOCINO CO SHERRIFF	PD-Donation to Search & Rescue	06/17/2022	1,000.00
10406	BRAGGADOON SIGNS & GRAPH	IC PRINTS FOR PD	06/30/2022	1,016.50
10413	DOWN RANGE INDOOR TRAININ	IC GENERAL POLOS W/ EMBROIDER	06/30/2022	493.35
		Total for Department: 4215 State	e Asset Forfeiture	4,659.85
Department: 4216	St.asset Forfeiture-educatn			
9962	FORT BRAGG HIGH SCHOOL	Donation for Piver Classic-Basketball	04/08/2022	500.00
10050	EPIC GRAPHICS	Donation to FBMS for shirts	04/22/2022	300.00
10274	FBHS SAFE & SOBER	donation for class of 2022	06/10/2022	500.00
		Total for Department: 4216 St.as	sset Forfeiture-educat	1,300.00
		Total for Fund:167 Police Asset	Seizure Revenue	5,959.85

Check No.	Vendor/Employee	Transaction Description	Date	Amount
Fund: 175 Success Department: 4810	sor Agency Redevelopment Agency			
10027	US BANK	2015 Tax Allocation refunding bond	04/15/2022	1,760.00
		Total for Department: 4810 Re-	development Agency	1,760.00
		Total for Fund:175 Successor A	agency	1,760.00

Check No.	Vendor/Employee	Transaction Description	Date	Amount
Fund: 329 Other Stat Department: 4873	te Grants			
10047	BURLINGTON ASSOCIAT	ES IN CO! Professional Service Agreement-Techr	04/22/2022	4,125.00
		Total for Department: 4873		4,125.00
		Total for Fund:329 Other State	Grants	4,125.00

Check No.	Vendor/Employee	Transaction Description	Date	Amount
Fund: 330 Other For Department: 6125				
10060 10302	REGIONAL GOVERNMENT SI REGIONAL GOVERNMENT SI	ERVIC Contract Service for March 2022 ERVIC EDA Mill Stie	04/22/2022 06/10/2022	4,420.00 3,230.00
		Total for Department: 6125		7,650.00
		Total for Fund:330 Other F	ederal Grants	7,650.00

Check No.	Vendor/Employee	Transaction Description	Date	Amount
Fund: 333 CDBG 2017 Department: 4869	,			
10393	SHN CONSULTING ENGINEERS	PFI RCFE CDBG	06/24/2022	5,040.00
		Total for Department: 4869		5,040.00
Department: 5041				
9958	KASH BOODJEH	Design Service Parents & Friends; #17	04/08/2022	14,063.52
9963	FORT BRAGG UNIFIED SCHOOL	School Impact fees for PFI RCFE- fee	04/08/2022	2,507.76
10006	MENDOCINO COUNTY PLANNING	Permit #BF_2021-0759/0761/0762 PF	04/15/2022	15,518.52
10122	KASH BOODJEH	Design Service Parents & Friends; #17	05/06/2022	1,550.00
10173	ENVIRONMENTAL HEALTH MEND	-	05/18/2022	324.00
10372	KASH BOODJEH	Design Service Parents & Friends; #17	06/24/2022	2,313.40
10409	CITY OF FORT BRAGG	ENCROACHMENT PERMIT FEES F	06/30/2022	198.00
		Total for Department: 5041		36,475.20
		Total for Fund:333 CDBG 2017		41,515.20

Check No.	Vendor/Employee	Transaction Description	Date	Amount
Fund: 334 CDBG 2020 Department: 5060				
10042	ASA ANALYSIS & COMMUNICATI(Professional Services- March 2022	04/22/2022	3,598.50
10370	ASA ANALYSIS & COMMUNICATIO	Professional Services-Technical Analy	06/24/2022	16,704.03
		Total for Department: 5060		20,302.53
Department: 5062				
10307	Valerie Stump	Travel Reimbursement- CACEO Code	06/10/2022	778.00
10429	SPRINGBROOK FINANCE HOLDIN	Service Agreement w/Springbrook to a	06/30/2022	189.00
		Total for Department: 5062		967.00
		Total for Fund:334 CDBG 2020		21,269.53

Check No.	Vendor/Employee	Transaction Description	Date	Amount
Fund: 335 CDBG-	· COVID Grants			
Department: 5065				
10113	FERRELLGAS	Utility Billing Assistance Prgm Pymts-	05/05/2022	333.07
10114	FT BRAGG WATER WORKS	Utility Billing Assistance Prgm Pymts	05/05/2022	1,689.46
10115	PACIFIC GAS & ELECTRIC CO.	Utility Billing Assistance Prgm Pymts-	05/05/2022	450.93
10116	SUBURBAN PROPANE L.P.	Utility Billing Assistance Prgm Pymts	05/05/2022	414.37
10117	WASTE MANAGEMENT, INC.	Utility Billing Assistance Prgm Pymts	05/05/2022	112.17
10185	PACIFIC GAS & ELECTRIC CO.	Utility Billing Assistance Program Pay	05/20/2022	420.30
10186	WASTE MANAGEMENT, INC.	Utility Billing Assistance Program Pay	05/20/2022	38.96
10377	FT BRAGG WATER WORKS	UTILITY BILLING ASSISTANCE PI	06/24/2022	3,000.00
10416	FT BRAGG WATER WORKS	UB ASSISTANCE PROGRAM PAYN	06/30/2022	500.00
		Total for Department: 5065		6,959.26
Department: 5066				
9970	PARKER, LUCAS AND ASSOCIAT	E: CDBG - Services B/Assistance Loan F	04/08/2022	1,812.50
10158	PARKER, LUCAS AND ASSOCIAT	E: CDBG - Services B/Assistance Loan F	05/12/2022	3,552.50
10295	PARKER, LUCAS AND ASSOCIAT	E: CDBG - Srvcs B/Assist Loan Prgm-Ju	06/10/2022	3,480.00
		Total for Department: 5066		8,845.00
		Total for Fund:335 CDBG- COV	/ID Grants	15,804.26

Check No.	Vendor/Employee	Transaction Description	Date	Amount
Fund: 420 Maple Street Department: 0000	& SD Rehab			
9955	AKEFF CONSTRUCTION SERVICES	Release retention to Akeff held for Prjo	04/08/2022	67,880.09
		Total for Department: 0000	-	67,880.09
		Total for Fund:420 Maple Street & SD Re	-	67,880.09

Check No.	Vendor/Employee	Transaction Description	Date	Amount
Fund: 421 2022 S Department: 4870				
10139 10300 10390	R.E.Y ENGINEERS INC R.E.Y ENGINEERS INC R.E.Y ENGINEERS INC	Prepare Plans and Specs for 2022 Stree Services through April 2022-Streets Re Prepare Plans and Specs for 2022 Stree	05/06/2022 06/10/2022 06/24/2022	31,248.41 58,113.59 19,982.00
		Total for Department: 4870		109,344.00
		Total for Fund:421 2022 Street F	Rehab	109,344.00

Check No.	Vendor/Employee	Transaction Description	Date	Amount
Fund: 520 Facilitie	es Maint & Repair			
Department: 4393	Maint & Repair			
10030	GRAINGER INC.	Single button enty/ exit transmitter	04/15/2022	162.53
10095	METROPOLITAN PLANNING GROU	Historic Resources Evaluation Service	04/29/2022	1,464.50
10109	MENDO MILL & LUMBER CO	Puty knife x2, spackl drydex	05/09/2022	27.89
10112	ROSSI'S BLDG MATERIALS	CITY HALL - RING WAX EXTRA T	05/09/2022	24.78
10241	METROPOLITAN PLANNING GROU	Professional Services through 01/31/22	05/27/2022	2,454.00
10247	RANTALA HEATING & SHEET MEI	PW- Blower wheel/blower motor/run (05/27/2022	914.28
10289	METROPOLITAN PLANNING GROU	Professional Services through 02/28/22	06/10/2022	1,584.00
10290	NORTH COAST PLUMBING HEATIN	Plumbing Labor @City Hall	06/10/2022	150.00
10360	GRAINGER INC.	Ventilator turbine	06/22/2022	323.17
10362	MENDO MILL & LUMBER CO	Staple coaxl, cord cvr strip	06/22/2022	20.66
10365	ROSSI'S BLDG MATERIALS	PD - Ptrap chrm, tube extension, cobra	06/22/2022	334.61
		Total for Department: 4393 Main	nt & Repair	7,460.42
		Total for Fund:520 Facilities Ma	int & Repair	7,460.42

Check No.	Vendor/Employee	Transaction Description	Date	Amount
Fund: 521 Technol	logy Maint & Repair			
Department: 4394	Maint & Replacement			
9983	CALIFORNIA INTERGOVERNMEN'	IT & Admin-WC Q4 Contribution FY.	04/15/2022	260.82
9987	COMCAST	Acct#8155300560126401 PD Internet	04/15/2022	742.05
9993	GOVINVEST INC	Annual Subscription 03/23/22 - 03/22/	04/15/2022	7,000.00
9998	J4 SYSTEMS	IT- Billable Services for system engine	04/15/2022	1,837.50
10014	PORT53 TECHNOLOGIES INC	L-FPR1010T-TMC-1Y Cisco FPR101	04/15/2022	932.18
10019	DEBORAH SMITH	Services March 2022- Networking Sec	04/15/2022	5,062.50
10044	AT&T CALNET	Acct#9391053099 Services 03/11/22-(04/22/2022	167.08
10052	J4 SYSTEMS	WSUS Server	04/22/2022	2,475.00
10082	CDW GOVERNMENT, INC	Warranty On-Site	04/29/2022	9,830.22
10083	CODE PUBLISHING COMPANY	Project #354829- Municipal code- Cur	04/29/2022	102.75
10089	GRANICUS, INC	GovMeeting LIveCast Set Upand Con	04/29/2022	1,627.78
10106	VERIZON BUSINESS	Acct #942334932-00002 Equipment	04/29/2022	1,054.06
10126	CODE PUBLISHING COMPANY	Project #356492- Code of Ordience- W	05/06/2022	225.00
10148	COMCAST	PEG & CH Internet	05/12/2022	742.05
10163	DEBORAH SMITH	IT Management Services, April-June 2	05/12/2022	6,925.00
10192	COAST HARDWARE & RADIO SHA	100 ft patch cord	05/20/2022	68.58
10228	BRIGHTLY SOFTWARE, INC.	07/01/22-06/30/2023 Continual Softwa	05/27/2022	6,914.99
10304	DEBORAH SMITH	Services	06/10/2022	8,862.50
10335	CODE PUBLISHING COMPANY	Title 18 Inland Development code-Cur	06/17/2022	112.50
10337	COMCAST	Acct #8155-30-056-0112468 Srvcs 06	06/17/2022	742.05
10388	PARCEL QUEST	Parcel Quest Subscription	06/24/2022	4,497.00
10394	SPRINGBROOK FINANCE HOLDIN	Standar Services May 2022	06/24/2022	141.75
10405	AT&T CALNET	ACCT # 9391053112: 5/20/22-6/19/22	06/30/2022	-94.68
		Total for Department: 4394 Main	nt & Replacement	60,228.68

Total for Fund:521 Technology Maint & Repair

60,228.68

Amount

Fund: 522 Fleet Services Department: 4550 Fleet Services

9928	HANSEL FORD	Buckle Asy/belt	04/01/2022	284.69
9935	REDWOOD COAST FUELS	PW- Diesel	04/01/2022	3,793.15
9936	REDWOOD FORD	PW- Service Sale on 02/28/22	04/01/2022	1,943.51
9937	THE RENTAL PLACE	PW Propane	04/01/2022	27.11
9939	ROUND TREE GLASS	PD-GBY WINDSHIELD for 09' Ford	04/01/2022	329.56
9983	CALIFORNIA INTERGOVERNMEN	Fleet-WC Q4 Contribution FY21	04/15/2022	217.35
9990	FISHER WIRELESS SERVICES, INC.	PW- On Glass antenna/VHF Glass Mo	04/15/2022	335.06
9995	HANSEL FORD	PW-Cannister	04/15/2022	312.24
10000	LEHR AUTO ELECTRIC & EMERGE	PW- Magnetic Mic Kit	04/15/2022	137.97
10011	O'REILLY AUTOMOTIVE	PW- VPower Plug	04/15/2022	42.94
10013	PETERSON CATERPILLAR INC.	Caterpiller Model 420 Backhoe loader	04/15/2022	137,179.18
10023	TERRY EQUIPMENT INC	PW- Pub Blended Filaments	04/15/2022	1,119.53
10026	UNITED ROTARY BRUSH CORP	PW- Blue Steel Snapon	04/15/2022	809.95
10031	HARE CREEK NURSERY & POWER	PW- Trash pump, switch rotary	04/15/2022	19.95
10034	RHOADS AUTO PARTS INC	Clutch kit	04/15/2022	822.68
10059	REDWOOD COAST FUELS	Acct #18062- PD Fuel	04/22/2022	2,553.26
10086	FORT BRAGG DIESEL	PW- Diesel	04/29/2022	116.51
10093	LEHR AUTO ELECTRIC & EMERGE	PW Equipment	04/29/2022	525.36
10098	PETERSON CATERPILLAR INC.	PW- PARTS	04/29/2022	3,690.17
10099	REDWOOD COAST FUELS	Acct #17765 -PW FUEL- MARCH 20	04/29/2022	2,072.56
10100	THE RENTAL PLACE	PW- Propane/Fuel	04/29/2022	24.84
10108	HARE CREEK NURSERY & POWER	ARMATURE - MAGNETO	05/09/2022	38.55
10111	RHOADS AUTO PARTS INC	pd500 - padset ford sho x2, rotor ford 1	05/09/2022	1,115.72
10140	REDWOOD COAST FUELS	PD- Fuel	05/06/2022	2,308.54
10156	O'REILLY AUTOMOTIVE	Connector it, heat shrink, connector	05/12/2022	189.54
10160	REDWOOD COAST FUELS	Fuel	05/12/2022	1,276.66
10166	TERRY EQUIPMENT INC	Pivot rods, dirt shoes	05/12/2022	1,186.85
10198	HANSEL FORD	PW- equipment	05/20/2022	66.74
10205	MENDO MILL & LUMBER CO	Cust No#407289 - Chipkey I-Ford150	05/20/2022	145.11
10208	O'REILLY AUTOMOTIVE	PW64- SUPPLIES	05/20/2022	26.11
10211	REDWOOD COAST FUELS	Acct #18062- PD fuel	05/20/2022	2,092.55
10235	FORT BRAGG DIESEL	PW- Crank Case Filter	05/27/2022	417.21
10243	OWEN EQUIPMENT SALES	PW- Valve Lever GAT	05/27/2022	474.69
10248	REDWOOD COAST FUELS	PD Fuel	05/27/2022	3,232.38
10260	WEX BANK	Acct #0496-00-5279654-8 PD- April 2	05/27/2022	129.16
10270	BRIDGESTONE AMERICAS INC	PD- Firehawk pursuit 103W	06/10/2022	1,301.58
10286	LEHR AUTO ELECTRIC & EMERGE	PW- POWER TIMER	06/10/2022	388.00
10292	O'REILLY AUTOMOTIVE	PW-Supplies	06/10/2022	39.15
10293	OWEN EQUIPMENT SALES	PW-Equipment	06/10/2022	33.39
10301	REDWOOD COAST FUELS	Acct #17765- PW fuel	06/10/2022	3,304.66
10310	TERRY EQUIPMENT INC	PW- Seal Kit-Front	06/10/2022	192.23
10351	OCEAN VIEW RV	PW10- Led CL/MRK Light	06/17/2022	40.97
10354	REDWOOD COAST FUELS	PD- Fuel	06/17/2022	2,560.54
10360	GRAINGER INC.	threaded sealant tube (white)	06/22/2022	31.17
10361	HARE CREEK NURSERY & POWER	Impeller, seal assy, packing end plate	06/22/2022	117.71
10362	MENDO MILL & LUMBER CO	Nipple galv, couple redc	06/22/2022	11.54
10364	RHOADS AUTO PARTS INC	WWT62 - Oil Fil	06/22/2022	1,793.36
10365	ROSSI'S BLDG MATERIALS	PW Shop - paper key tags	06/22/2022	46.40
10427	REDWOOD COAST FUELS	PD GAS 6/01/22-6/15/22	06/30/2022	2,729.76
		Total for Department: 4550 Flo	eet Services	181,647.84

Total for Fund:522 Fleet Services

181,647.84

Transaction Description

Amount

Fund: 610 Water Works O & M Department: 0000

Department: 0000				
10118	AKEFF CONSTRUCTION SERVICES	Return meter deposit- Meter returned	05/06/2022	950.00
10136	NOR-CAL PIPELINE SERVICES	Refund of unused Hydrant Meter Depo	05/06/2022	950.00
10174	KAREN ALLEGRE	Refund Check 017151-000, 442 S HA	05/20/2022	67.83
10175	ASIAN BUFFET	Refund Check 013765-000, 450 S FR/	05/20/2022	431.82
10176	TAMBRA BAKER	Refund Check 010802-003, 315 CHE	05/20/2022	20.74
10177	CARL COOK	Refund Check 017623-000, 442 S HA	05/20/2022	99.85
10178	TINA ELIASON	Refund Check 014775-000, 553 1/2 N	05/20/2022	111.11
10179	FAIZAN CORP	Refund Check 014104-000, 1004 S M.	05/20/2022	220.11
10180	ANNE KUHN	Refund Check 016383-000, 370 S WH	05/20/2022	50.81
10181	ERIC MILLER	Refund Check 017875-000, 157 S LIN	05/20/2022	153.91
10182	CODY OLIVAS	Refund Check 017089-000, 151 EBB	05/20/2022	49.02
10183	MINDY SLAUGHTER	Refund Check 016997-000, 162 1/2 N	05/20/2022	50.63
10184	SHAWN & LESLIE SMITH	Refund Check 013421-000, 425 RED	05/20/2022	150.00
10322	DEAN BLOYD	Refund Check 017552-000, 325 ALD	06/17/2022	57.47
10323	DOUGLAS BUZBY	Refund Check 012883-000, 361 S WH	06/17/2022	75.13
10324	BARBARA CIRO	Refund Check 006381-000, 475 S LIN	06/17/2022	208.12
10325	COUNTRY INN B&B	Refund Check 013502-000, 632 N MA	06/17/2022	1,098.16
10326	KASSANDRA EVANS	Refund Check 017238-000, 148 N SA	06/17/2022	47.70
10327	FERRELL GAS	Refund Check 011940-000, 136 N MA	06/17/2022	119.84
10328	Oasis	Refund Check 015970-000, 141 BOA	06/17/2022	59.53
10329	DONALD SPEER	Refund Check 006097-000, 455 1/2 N	06/17/2022	6.18
		Total for Department: 0000		4,977.96
Department: 4610 Wa	ter Administration			
9930	MENDO LITHO	#10 envelopes w/window & indicia	04/01/2022	777.98
9941	SPRINGBROOK FINANCE HOLDIN	-	04/01/2022	1,550.00
9964	GOOD MORNING GRAPHICS	#9 Envelopes/double sided envelopes	04/08/2022	479.05
9983	CALIFORNIA INTERGOVERNMEN'	*	04/15/2022	4,651.29
10043	AT&T	Acct#235 281-3608 076 2 Water Alarn	04/22/2022	67.94
10062	SPRINGBROOK FINANCE HOLDIN		04/22/2022	526.82
10066		Permit #15 Acct for Bulk Mailing for 1	04/22/2022	500.00
10079	AT&T CALNET	Acct #9391053103 - Water Adm 03/13	04/29/2022	138.99
10102		IVR Subscription Civic Pay06/07/22-	04/29/2022	1,155.00
10142		CivicPay Pymt pad w/printer hardware	05/06/2022	304.85
10145	AT&T	Water alarm	05/12/2022	67.94
10150	GOOD MORNING GRAPHICS	#9 ENVELOPES LA UB	05/12/2022	269.46
10159	QUILL CORPORATION	perforated paper for UB	05/12/2022	84.32
10227	AT&T CALNET	Acct #9391053112 Scada LIne 04/20/2	05/27/2022	140.02
10259	UNITED STATES POSTAL SERVICE	Dep.to USPS Permit #15 Acct for Bull	05/27/2022	750.00
10279	GOOD MORNING GRAPHICS	Billing Statement Processing	06/10/2022	683.01
10306	SPRINGBROOK FINANCE HOLDIN	Online pymt processing/subscription	06/10/2022	495.32
10331	AT&T	Acct #235-281-3608-076-2 Srvcs 06/0	06/17/2022	67.94
10371	AT&T CALNET	WTR ADM Phone lines 5/13-6/12/22	06/24/2022	68.93
10394	SPRINGBROOK FINANCE HOLDIN	Civic Pay April 2022	06/24/2022	578.32
10405	AT&T CALNET	ACCT # 9391053112: 5/20/22-6/19/22	06/30/2022	70.54
10417	GOOD MORNING GRAPHICS	10,000 #9 LA LOCKBOX ENVELOP	06/30/2022	1,252.06
10421	MENDO LITHO	10,000 W/ WINDOWS W/ INDICIA	06/30/2022	777.99
10430	UNITED STATES POSTAL SERVICE	Permit #15 for bulk mailing for UB sta	06/30/2022	750.00

Total for Department: 4610 Water Administration

16,207.77

Department: 4611 Water Maintenance

9919	BADGER METER INC.	Beacon MBL Hosting Srvcs/Orion Cel	04/01/2022	793.37
10033	PACE SUPPLY CORP. 03381-00	Repair clamp	04/15/2022	239.82
10110	PACE SUPPLY CORP. 03381-00	Water - 3/4 CTS PJ LF BRS COMP CI	05/09/2022	800.32
10120	BADGER METER INC.	Beacon Hosting Srvcs Unit/Orion Cell	05/06/2022	193.37
10255	GARY A SWANSON	Hauled Transfer Asphalt from Healdsb	05/27/2022	577.50
10256	SYAR INDUSTRIES INC	PW-supplies	05/27/2022	2,117.00
10266	BADGER METER INC.	Beacon MBL Hosting/Orion Cellular/M	06/10/2022	1,093.37

Check No.	Vendor/Employee	Transaction Description	Date	Amoun
10278	GEO AGGREGATES LLC	PW-3/4" Class II Base (Native)	06/10/2022	322.4
10360	GRAINGER INC.	Food grade anti - seize can	06/22/2022	112.89
10363	PACE SUPPLY CORP. 03381-00	Copper pipe transfer	06/22/2022	4,940.8
10365	ROSSI'S BLDG MATERIALS	Water - leader hose	06/22/2022	28.3
10374	CALIFORNIA RURAL WATER ASSC	Dist Certification for Ezra Rinesmith	06/24/2022	750.0
		Total for Department: 4611 Wate	er Maintenance	11,969.30
Department: 4612 V	Water Treatment			
9942	SUBURBAN PROPANE L.P.	Acct#1426-185604 Water Treatment P	04/01/2022	370.9
9957	ARAMARK UNIFORM SERVICES, I	Water Plant-Uniforms	04/08/2022	198.1
10012	PACIFIC GAS & ELECTRIC CO.	Acct#8468596277-5 Summers Ln Rev	04/15/2022	10,651.0
10017	RYAN PROCESS	TMG20D-400 Membrane Filters	04/15/2022	20,349.3
10022	SUPERIOR PUMP & DRILLING, INC	AP#008-280-62- CV STARR WELL	04/15/2022	1,000.0
10028	WOODY'S WELD-ALL	Repair Water Pipe at willow Street Sta	04/15/2022	237.5
0030	GRAINGER INC.	Hex nut	04/15/2022	296.4
0035	ROSSI'S BLDG MATERIALS	WT - Supplies - broom x2, powerlock	04/15/2022	53.7
0046	BRENNTAG PACIFIC INC	8 totes of CC950's and Ins. and Securit	04/22/2022	13,965.0
0084	COMCAST	Acct# 8155 30 056 0247660- Service0	04/29/2022	202.2
0085	HEATH DANIELS	Reimbursement for Water Certificate r	04/29/2022	105.0
0107	GRAINGER INC.	Circuit Breaker	05/09/2022	276.2
0108	HARE CREEK NURSERY & POWER	TOOLS - BIKE HANDLE STEEL DR	05/09/2022	453.0
0110	PACE SUPPLY CORP. 03381-00	EFBP2- BLIND FLG CAST IRON, FI	05/09/2022	3,342.9
0112	ROSSI'S BLDG MATERIALS	CHEMICALS - SALT SOFTNR PELI	05/09/2022	602.4
0123	BRELJE & RACE LABORATORIES,	197 Dana st Stage 2SMP	05/06/2022	540.0
0155	OCEAN VIEW RV	Loop 4 way flate 38 in	05/12/2022	21.5
0156	O'REILLY AUTOMOTIVE	Connector it, heat shrink, connector	05/12/2022	35.3
0187	ARAMARK UNIFORM SERVICES, I	Acct #939141000 April 2022 Services	05/20/2022	167.5
0209	PACIFIC GAS & ELECTRIC CO.	Acct #0783031547-4 03/22/22-04/20/	05/20/2022	10,677.9
0213	RYAN PROCESS	Chemical scale	05/20/2022	2,065.6
0226	AMAZON CAPITAL SERVICES	Ditch Mower	05/27/2022	1,995.6
0231	COMCAST	Acct #8155 30 056 0247660 - Corp Ya	05/27/2022	202.2
0268	BRELJE & RACE LABORATORIES,	Lab-handling & disposal of waste/Bac	06/10/2022	120.0
0314	USA BLUE BOOK	Maint.	06/10/2022	458.5
0330	ARAMARK UNIFORM SERVICES, I	Acct #939141000- Water Plant- Mats	06/17/2022	250.2
0340	HERUM/CRABTREE/SUNTAG	Streambed Alteration Permits-Review	06/17/2022	448.8
0360	GRAINGER INC.	Water Plant - Wall plate, recessed pow	06/22/2022	1,712.1
0362	MENDO MILL & LUMBER CO	Battery: AAA & AA	06/22/2022	35.1
0363	PACE SUPPLY CORP. 03381-00	Flg spool	06/22/2022	1,375.7
0389	PNC BANK	INTEREST (LOAN TRANS FROM B	06/24/2022	9,922.5
0403	US Bank National Association	Drinking Water State Revolving fund-	06/28/2022	52,889.0
0410	COMCAST	CORP YARD/WW INTERNET 6/17/2	06/30/2022	202.2
10418	IDEXX LABORATORIES, INC.	COLIFORM AND E.COLI	06/30/2022	291.8
		Total for Department: 4612 Wate	er Treatment	135,516.43

Total for Department: 4612 Water Treatment	t 135,516.43

Total for Fund:610 Water Works O & M

168,671.52

Check No.	Vendor/Employee	Transaction Description	Date	Amount
Fund: 651 Water C	Capital Projects			
Department: 6006	Water Treatment Plant			
10281	HDR ENGINEERING, INC	Water Treatment Plant Upgrade - Desi	06/10/2022	11,032.50
	Total for Department: 6006 Water Treatment Plant		11,032.50	
Department: 6007	Raw Water Line Replacement			
10048	CALIFORNIA NEWSPAPERS PARTN	The Ukiah Daily Journal- REf#000665	04/22/2022	256.67
10336	COLEMAN ENGINEERING INC	Prjct FTBG18-001 Water Replacement	06/17/2022	27,187.50
		Total for Department: 6007 Ray	v Water Line Replacem	27,444.17
Department: 6130				
10360	GRAINGER INC.	Desal - Primer, pipe cement, strut char	06/22/2022	2,448.36
		Total for Department: 6130		2,448.36
		Total for Fund:651 Water Capit	al Projects	40,925.03

Check No.	Vendor/Employee	Transaction Description	Date	Amount
Fund: 710 Wastewa Department: 0000	ter O & M			
10175	ASIAN BUFFET	Refund Check 013765-000, 450 S FR#	05/20/2022	133.92
		Total for Department: 0000		133.92
Department: 4710 V	Wastewater Administration			
9930	MENDO LITHO	#10 envelopes w/window & indicia	04/01/2022	777.99
9941	SPRINGBROOK FINANCE HOLDIN	Code & Contract Mgmt Subscription	04/01/2022	1,550.00
9964	GOOD MORNING GRAPHICS	#9 Envelopes/double sided envelopes	04/08/2022	479.05
10062	SPRINGBROOK FINANCE HOLDIN	Online payments/subscriptions	04/22/2022	526.83
10079	AT&T CALNET	Acct #9391053103- WW Adm 03/13/2	04/29/2022	79.85
10102	SPRINGBROOK FINANCE HOLDIN	IVR Subscription Civic Pay06/07/22-	04/29/2022	1,155.00
10142	SPRINGBROOK FINANCE HOLDIN	CivicPay Pymt pad w/printer hardware	05/06/2022	304.85
10150	GOOD MORNING GRAPHICS	#9 ENVELOPES LA UB	05/12/2022	269.47
10159	QUILL CORPORATION	perforated paper for UB	05/12/2022	84.33
10227	AT&T CALNET	Acct #9391053103 WW ADM 04/13/2	05/27/2022	81.05
10279	GOOD MORNING GRAPHICS	#9 Envelope/Double sided	06/10/2022	479.05
10306	SPRINGBROOK FINANCE HOLDIN	Online pymt processing/subscription	06/10/2022	495.33
10371	AT&T CALNET	WW ADM Phone lines 5/13-6/12/22	06/24/2022	80.41
10394	SPRINGBROOK FINANCE HOLDIN		06/24/2022	578.33
10417	GOOD MORNING GRAPHICS	10,000 #9 LA LOCKBOX ENVELOP	06/30/2022	1,252.07
10421	MENDO LITHO	10,000 W/ WINDOWS W/ INDICIA	06/30/2022	777.98
		Total for Department: 4710 Wass	tewater Administratio	8,971.59
Department: 4711 W	Vastewater Maintenance			
9921	BMC PROTECT	Gloves	04/01/2022	388.29
9927	GEO AGGREGATES LLC	PW Supplies	04/01/2022	1,924.32
9937	THE RENTAL PLACE	PW-Skidsteer Loader/Demo Hammer/	04/01/2022	576.00
9979	AKEFF CONSTRUCTION SERVICES	Rock-Picked up in yard/Rock Delivere	04/15/2022	1,296.30
9992	GEO AGGREGATES LLC	PW- Supplies	04/15/2022	1,568.47
10033	PACE SUPPLY CORP. 03381-00	Clay coupling, PCV DWV WYE, cour	04/15/2022	1,272.36
10067	USA BLUE BOOK	WWT- Supplies	04/22/2022	107.83
10088	GEO AGGREGATES LLC	Supplies	04/29/2022	2,923.88
10255	GARY A SWANSON	Hauled Transfer Asphalt from Healdsb	05/27/2022	577.50
10256	SYAR INDUSTRIES INC	PW-supplies	05/27/2022	2,117.15
10303	THE RENTAL PLACE	Cust #61290-PW-Skidsteer Loader/De	06/10/2022	546.00
10363	PACE SUPPLY CORP. 03381-00	3 PVC DWV Threaded Blug, 2 PVC E	06/22/2022	1,584.98
10365	ROSSI'S BLDG MATERIALS	Sewer - Y long abs, cement abs to pvc	06/22/2022	97.94
	Total for Department: 4711 Wastewater Maintenance			14,981.02
Department: 4712 V	Vastewater Treatment			
9925	FEDERAL EXPRESS CORP	Acct #1657-9297-1 Delivered03/16/22	04/01/2022	64.47
9942	SUBURBAN PROPANE L.P.	Acct#1426-185597 Waste Water Facili	04/01/2022	236.76
9949	CALIFORNIA INTERGOVERNMEN'		04/05/2022	1,975.92
9957	ARAMARK UNIFORM SERVICES, I	*	04/08/2022	418.01
9959	BRELJE & RACE LABORATORIES,	BOD/ Responsible handling and dispo	04/08/2022	92.00
9966	MCMASTER-CARR SUPPLY CO.	Nonwhitening Cement for Acrylic	04/08/2022	21.96
9971	POLYDYNE, INC	WWTP- Clarifloc	04/08/2022	1,470.60
9973	THE RENTAL PLACE	WWTP- Gas Oxy Refill	04/08/2022	94.93
9975	SOLID WASTES OF WILLITS, INC	Acct #411065	04/08/2022	126.00
9976	TWO SHORT SALES	WWTP- supplies	04/08/2022	783.90
9978	USA BLUE BOOK	WWTP- Hach Nitrite/Ammonia Reage	04/08/2022	385.38
9980	BRELJE & RACE LABORATORIES,	BOD/Responsible handling and dispos	04/15/2022	482.00
9983	CALIFORNIA INTERGOVERNMEN'	WWT-WC Q4 Contribution FY21	04/15/2022	5,955.39
9989	FEDERAL EXPRESS CORP	Acct#1657-9297-1 Delivered 03/30/22	04/15/2022	81.09
			04/15/2022	749.34
9994	HACH COMPANY	Lab- Nitrite TNT	04/13/2022	747.54
9994 10012	HACH COMPANY PACIFIC GAS & ELECTRIC CO.	Lab- Nitrite TNT Acct#0783031547-4 Serv. 02/18/22-05	04/15/2022	18,065.28

Check No.	Vendor/Employee	Transaction Description	Date	Amount
10032	MENDO MILL & LUMBER CO	Janitorial & barn lights supplies	04/15/2022	265.21
.0034	RHOADS AUTO PARTS INC	credit memo on new water pump	04/15/2022	-169.73
0035	ROSSI'S BLDG MATERIALS	Waste Water Plant - Dryer	04/15/2022	495.09
0036	AMWINS GROUP BENEFITS INC	Retiree Medical May 2022	04/19/2022	5,538.00
0053	MATSON BUILDING MATERIALS	WWT- Supplies	04/22/2022	510.07
0064	SYNAGRO-WWT, INC	Trans of biosolids to agribultural fields	04/22/2022	30,513.69
0065	THOMPSON GAS	WWT- fill on 03/28/22 Inv#15067497	04/22/2022	22.70
0066	UNITED STATES POSTAL SERVICE	Permit #15 Acct for Bulk Mailing for 1	04/22/2022	500.00
0072	CALIFORNIA INTERGOVERNMEN	Retiree Dental May 2022	04/29/2022	1,975.92
0085	HEATH DANIELS	Boot Cost Reimbursement	04/29/2022	244.95
0107	GRAINGER INC.	FLEXIBLE COUPLING	05/09/2022	954.18
0109	MENDO MILL & LUMBER CO	ACE PUMP SUMP	05/09/2022	239.74
0111	RHOADS AUTO PARTS INC	WWT - CHAIN	05/09/2022	3.58
0123	BRELJE & RACE LABORATORIES,	Influent & Effluent	05/06/2022	92.00
0128	FEDERAL EXPRESS CORP	Acct # 1657-9297-1 Delivered 04/06/2	05/06/2022	144.15
0129	HACH COMPANY	Ammonia, TNT+, HR (2-47 MG/L)	05/06/2022	500.43
0187	ARAMARK UNIFORM SERVICES, I	Acct #939141000 April 2022 Services	05/20/2022	351.80
0195	FEDERAL EXPRESS CORP	Acct#1657-9297-1 Delivery 04/27/22	05/20/2022	71.34
0197	HACH COMPANY	Acct #268614 Lab- supplies	05/20/2022	621.35
0209	PACIFIC GAS & ELECTRIC CO.	Acct #0783031547-4 03/22/22-04/20/	05/20/2022	15,384.04
0220	AMWINS GROUP BENEFITS INC	Retiree Med June 2022	05/27/2022	5,538.00
0230	COAST HARDWARE & RADIO SHA	WW- supplies	05/27/2022	80.55
0234	FEDERAL EXPRESS CORP	Acct #1657-9297-1 Delivery 005/04/2	05/27/2022	160.49
0236	HACH COMPANY	WW- Supplies	05/27/2022	165.02
0246	ALDEN RAMOS	Boot Cost Reimbursement	05/27/2022	209.99
0257	SYNAGRO-WWT, INC	Trans of biosolids to agribultural fields	05/27/2022	12,646.80
0258	THOMPSON GAS	Acct #4517766 - WasteWater	05/27/2022	54.72
0259	UNITED STATES POSTAL SERVICE	Dep.to USPS Permit #15 Acct for Bull	05/27/2022	750.00
0263	ADVANCED ANALYTICAL SOLUTI	Supplies-	06/10/2022	251.76
0268	BRELJE & RACE LABORATORIES,	Lab- BOD/handling & disposal of was	06/10/2022	602.00
0275	FEDERAL EXPRESS CORP	Acct #1657-9297-1 late fee for Inv #7-	06/10/2022	220.76
0276	FORT BRAGG ELECTRIC INC	Proj:WWTP Electrical Breaker Additic	06/10/2022	5,856.39
0279	GOOD MORNING GRAPHICS	Billing Statement Processing	06/10/2022	203.97
0280	HACH COMPANY	Lab- Stablcal Ampule Calibration Kit	06/10/2022	301.20
0283	HWY 20 FEED	Acct #0001272- Lime Barn Grade	06/10/2022	1,746.00
0298	POLYDYNE, INC	Clarifloc	06/10/2022	1,724.10
0308	SUBURBAN PROPANE L.P.	Acct #1426-185597 Waste Water Facil	06/10/2022	239.37
0312	UNIVAR USA INC.	sodium Hypochlorite	06/10/2022	6,184.10
0330	ARAMARK UNIFORM SERVICES, I	Acct #939141000- Lab- Uniforms	06/17/2022	494.06
0345	MCMASTER-CARR SUPPLY CO.	WWTP- Easy-to machine Stainless Sta	06/17/2022	49.20
0355	THE RENTAL PLACE	PW- propane	06/17/2022	23.72
0357	TWO SHORT SALES	Supplies	06/17/2022	221.60
0358	USA BLUE BOOK	Customer #712768	06/17/2022	89.64
0360	GRAINGER INC.	Air filter x2	06/22/2022	2,244.54
0361	HARE CREEK NURSERY & POWER	HUS XP 1 Gal 2.6 oz x 2	06/22/2022	25.78
0362	MENDO MILL & LUMBER CO	Flat washer, screw bolt, outdoor broon	06/22/2022	705.81
0365	ROSSI'S BLDG MATERIALS	Water - tarp poly brown/ green	06/22/2022	1,549.97
)373	BRELJE & RACE LABORATORIES,	NH3, DISPOSAL FEE	06/24/2022	899.51
)375	FEDERAL EXPRESS CORP	SHIPMENT FROM 5-22-2022	06/24/2022	82.48
0380	HWY 20 FEED	SODIUM BICARBONATE	06/24/2022	837.90
)385	MERLE LARSON	BOOT REIMBURSEMENT FY21/22	06/24/2022	186.40
)386	MCMASTER-CARR SUPPLY CO.	DRIER - STRUT CHANNEL (10&6F	06/24/2022	1,636.51
0391	REMIF	WC & LIABILITY DEDUCTIBLE	06/24/2022	4,163.66
0404	HUMBERTO ARELLANO	BOOT REIBURSEMENT REQUEST	06/30/2022	250.00
0407	BRELJE & RACE LABORATORIES,	BODx2, HANDLING & DISPOSAL I	06/30/2022	102.00
0414	FEDERAL EXPRESS CORP	DELIVERED 6/2/22 & 6/8/22 - LAB	06/30/2022	162.29
0415	CODY FILOSI	BOOT REIMBURSEMENT REQUES	06/30/2022	179.59
0418	IDEXX LABORATORIES, INC.	ENTER OCOCCI	06/30/2022	291.88
				271.00

Total for Department: 4712 Wastewater Treatment

145,615.87

169,702.40

Total for Fund:710 Wastewater O & M

Check No.	Vendor/Employee	Transaction Description	Date	Amount
Fund: 714 Non-R Department: 4713	outine Maintenance-WWtr 3			
10017	RYAN PROCESS	Kuntze total chlorine analyzer- #2 (uni	04/15/2022	6,265.04
10133	MCMASTER-CARR SUPPLY CO.	Strut Channel Bracket, High/Low Prof	05/06/2022	412.65
10280	HACH COMPANY	All weather Refrigerated Autosampler	06/10/2022	6,834.75
		Total for Department: 4713		13,512.44
		Total for Fund:714 Non-Routine	Maintenance-WWtr	13,512.44

Check No.	Vendor/Employee	Transaction Description	Date	Amount
Fund: 716 WW Tr Department: 7004	reatment Plant - Rehab			
10206 10424	NOR-CAL PIPELINE SERVICES NOR-CAL PIPELINE SERVICES	March 2022 - Project #NC00049 Awarded 2021 Cure-in-place Pipe Proj	05/20/2022 06/30/2022	91,223.75 75,591.50
		Total for Department: 7004		166,815.25
		Total for Fund:716 WW Treatm	ent Plant - Rehab	166,815.25

Check No.	Vendor/Employee	Transaction Description	Date	Amount
Fund: 810 CV Star	rr Center			
Department: 4812	CV Starr Center			
10271	CASH CARPET SERVICE INC	90% pymt until proj finalizes- (Install	06/10/2022	28,733.94
10383	KNORR SYSTEMS INC	Boiler replacemnt & install for the CV	06/24/2022	21,705.80
10419	KNORR SYSTEMS INC	Change Order #1-Boiler replemt & ins	06/30/2022	30,438.82
		Total for Department: 4812 CV Starr Center		80,878.56
		Total for Fund:810 CV Starr Cer	ıter	80,878.56

2,420,740.99

Grand Total

City of Fort Bragg



Text File

416 N Franklin Street Fort Bragg, CA 95437 Phone: (707) 961-2823 Fax: (707) 961-2802

File Number: 22-406

Agenda Date: 8/10/2022

Version: 1

Status: Business

File Type: Staff Report

In Control: Finance and Administration Committee

Agenda Number: 3D.

Receive Oral Update from Staff on Departmental Activities