COMMITTEE REQUESTS

FINANCE & ADMIN MEETING APRIL 14th, 2021

FORT BRAGG BUSINESS CLOSURES COVID-19 RELATED

REPORTED BY LOCATION / LICENSE TYPE

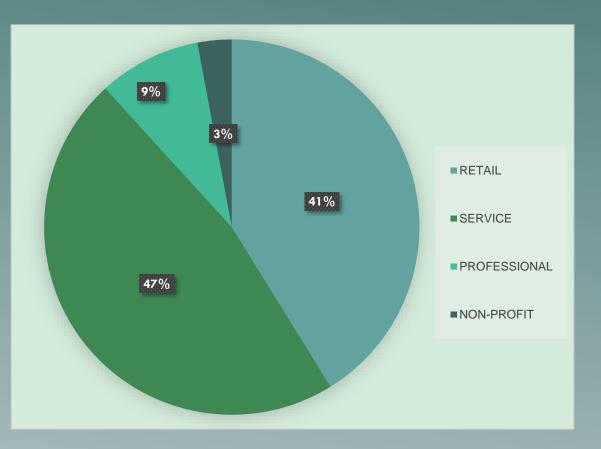
HOH-PROFIL

Categorized by Business Typ	<u>e</u>	20
In Town (Store Front)	19	18 16 14 14
In Town (Home Based)	3	12 10 8
Out of Town	8	
Secondary Business (Shared Space)	3	
Mobile	0	WITCHNESSON NUTON OUT OF TO AND RASED WORKSHEELS PACE MOBILE LO
Non-Profit	1	This of stond
Total:	34	

FORT BRAGG BUSINESS CLOSURES COVID-19 RELATED

REPORTED BY BUSINESS ACTIVITY

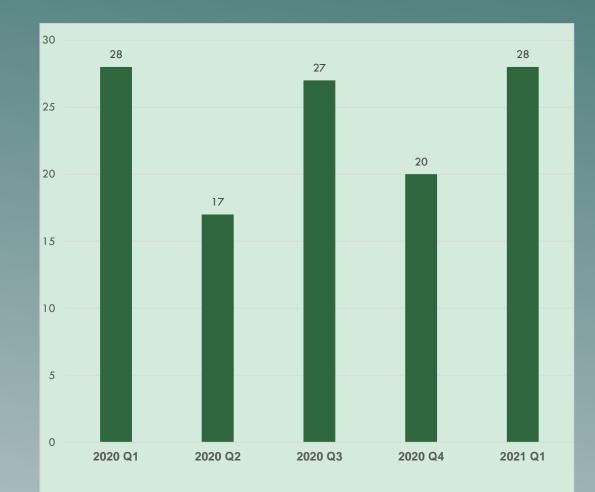
Categorized by Business Activity					
Retail	14				
Service	16				
Professional	3				
Manufacturing	0				
Mobile	0				
Non-Profit	1				
Total:	34				



NEW BUSINESSES

REPORTED BY DATE

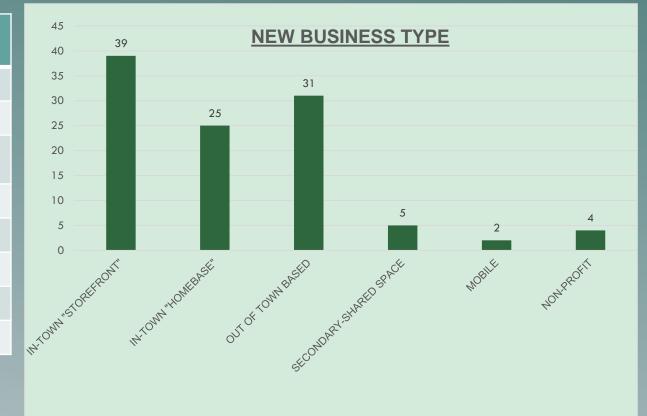
Applications Received (Calendar Quarter)	
2020 - Q1	28
2020 - Q2	17
2020 - Q3	27
2020 - Q4	20
Total 2020:	92
2021-Q1	28
Total New Applications 1/1/2020-3/31/2021:	120
New Locations	2
Ownership Transfers	12
Net New Businesses:	106



NEW BUSINESSES

REPORTED BY LOCATION / LICENSE TYPE

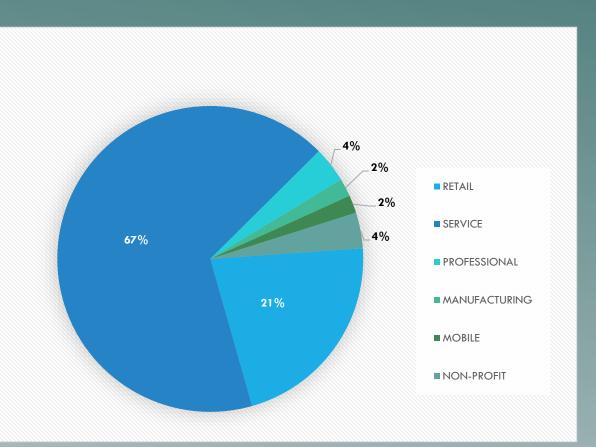
Business Type - New Business License Applicat 1/1/2020 – 3/31/2021		
	ALL	NEW
In Town "Store Front"	46	39
In Town (Home Based)	26	25
Out of Town	31	31
Secondary (Shared Space)	5	5
Mobile	2	2
Non-Profit	10	4
Total:	120	106



NEW BUSINESSES

REPORTED BY BUSINESS ACTIVITY

Business Activity - New Business Li Applications 1/1/2020 – 3/31/2021		
	ALL	NEW
Retail	29	23
Service	72	71
Professional	5	4
Manufacturing	2	2
Mobile	2	2
Non-Profit	10	4
Total:	120	106



PG&E COSTS COMPARISONS

		2020/2021	2019/2020	2018/2019	2017/2018	2016/2017	2015/2016
Non Dept	4190	\$ 36,248.45	\$ 61,335.29	\$ 53,020.21	\$ 62,105.31	\$ 50,860.21	\$ 46,790.42
Police Dept	4200	\$ 3,701.52	\$ 3,924.27	\$ 4,173.03	\$ 3,974.10	\$ 3,720.80	\$ 2,444.01
Street Lights	4520	\$ 61,806.61	\$ 93,939.24	\$ 101,732.12	\$ 119,405.27	\$ 101,965.50	\$ 110,499.95
Beacon / Signals	4840	\$ 3,810.96	\$ 6,283.67	\$ 7,015.59	\$ 5,578.01	\$ 5,131.16	\$ 4,961.69
Water	4612	\$ 70,835.23	\$ 134,585.29	\$ 116,867.45	\$ 129,932.86	\$ 95,988.04	\$ 105,089.75
WasteWater	4712	\$ 128,188.66	\$ 172,435.03	\$ 148,648.38	\$ 148,635.57	\$ 133,564.73	\$ 119,393.35
Total		\$ 304,591.43	\$ 472,502.79	\$ 431,456.78	\$ 469,631.12	\$ 391,230.44	\$ 389,179.17

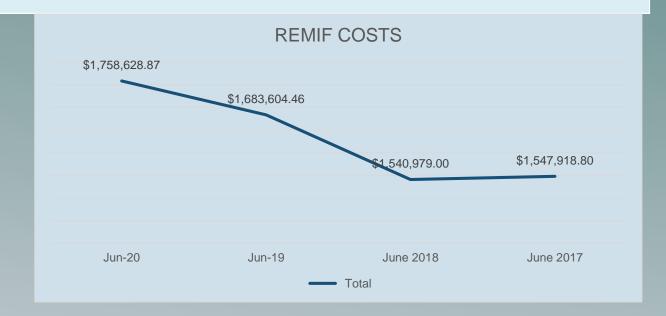


PG&E COSTS COMPARISONS



REMIF COSTS COMPARISONS

	July - Dec 2020 ONLY				
	Change in Net Position				
	Year Ended				
	June	June	June	June	June
	Actual 6/30/21	Actual 6/30/20	Actual 6/30/2019	*Actual 6/30/2018	*Actual 6/30/2017
Workers' Compensation	\$131,414.00	\$264,353.60	\$246,604.68	\$226,504.00	\$237,904.00
Liability	\$177,241.33	\$156,228.47	\$157,133.82	\$129,407.00	\$133,000.00
Property	\$172,300.00	\$107,504.00	\$46,427.71	\$26,971.00	\$24,970.00
Medical	\$558,162.20	\$1,110,505.72	\$1,117,141.85	\$1,045,336.00	\$1,046,180.00
Dental	\$45,642.72	\$99,372.48	\$91,235.00	\$90,133.00	\$84,453.00
Vision	\$5,860.40	\$13,613.60	\$13,868.40	\$14,305.00	\$13,722.80
Auto	\$10,547.00	\$7,051.00	\$11,193.00	\$8,323.00	\$7,689.00
Total	\$1,101,167.65	\$1,758,628.87	\$1,683,604.46	\$1,540,979.00	\$1,547,918.80



Questions?