

CORONAVIRUS (COVID-19) ECONOMIC IMPACT BY THE NUMBERS

- 25% Estimated drop in container volumes in February in Port of Los Angeles
- 25% Drop in cost per barrel of crude oil, from \$68.91 Jan. 6 to \$51.56 on Mar. 4
- 15% Apple's revenues derived from China
- 200,00+ Flights to and from China canceled in response to coronavirus
- \$1.1 billion Ad commitments by NBCUniversal for Tokyo Olympics
- 17,600 Procter & Gamble products that rely on materials from China
- 92% Decline in vehicle sales in China for the first 16 days of February
- \$50 million Estimated lost revenue to Royal Caribbean Cruises due to coronavirus

Source: Wall Street Journal www.wsj.com 2-29-20

U.S. COMPANIES IN CHINA WARN 2020 REVENUE COULD BE IMPACT IF CORONAVIRUS PERSISTS

Corporate Caution Number of SEC filings with coronavirus mentions since Feb. 1 250 200 150 100 50 Feb. 3 Feb. 10 Feb. 17 Feb. 24 Note Through 3:30 pm ET on Feb. 28

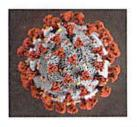
Source Kaleidoscope

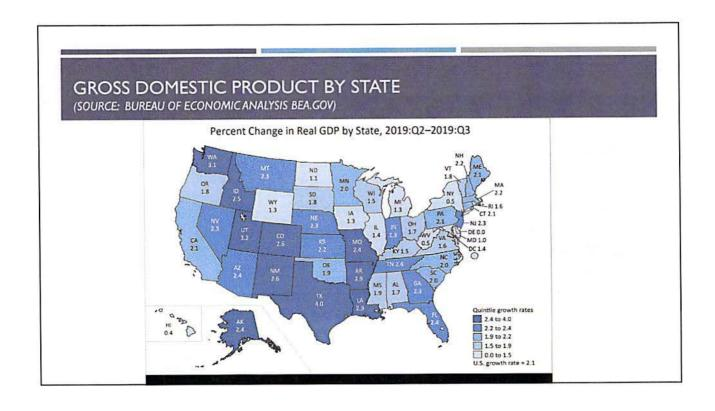
- Global Travel Restrictions
- Manufacturing Slow Downs
- Interrupted Supply Chain

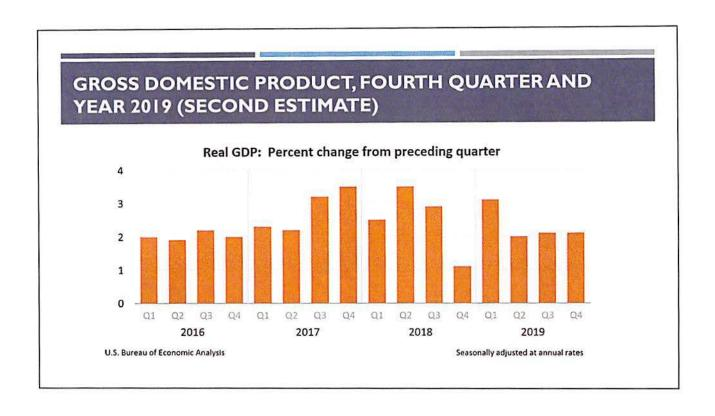
Source: Wall Street Journal www.wsj.com

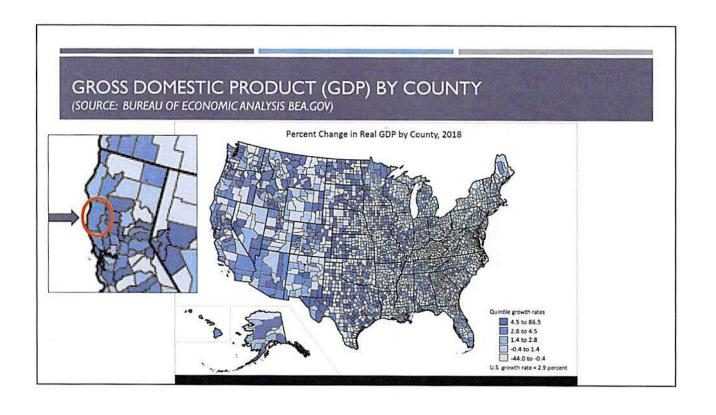
LOCAL IMPACT FROM CORONAVIRUS (COVID-19)

- Impact to community, City employees, the hospital and other governmental agencies from possible closures of businesses, schools and government offices.
- Impact to City Sales and Transient Occupancy Tax.
- County Emergency Declaration will cover the City.
- Possible trigger for a recession here and abroad.

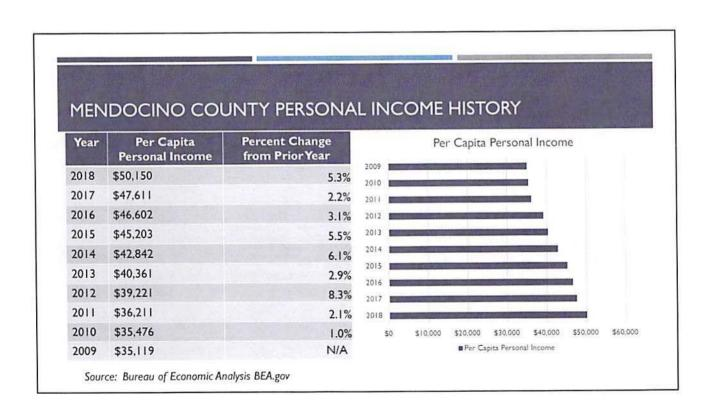








	CALIFORNI	ILA COLINIT	V CDR CON	ADA DICONI	
	J OF ECONOMICAL		Y GDP CON	TPARISON	
County	2015	2016	2017	2018	Average Increase
Glenn	\$1,234,667	\$1,354,291	\$1,318,557	\$1,495,087	\$86,807
% Increase		9.7%	-2.6%	13.4%	7.0%
Humboldt	\$5,528,777	\$5,765,056	\$5,954,256	\$6,118,687	\$196,637
% Increase		4.3%	3.3%	2.8%	3.6%
Lake	\$1,948,505	\$2,059,415	\$2,106,437	\$2,178,663	\$76,719
% Increase		5.7%	2.3%	3.4%	3.9%
Mendocino	\$3,334,857	\$3,386,979	\$3,444,874	\$3,552,687	\$72,610
% Increase		1.6%	1.7%	3.1%	2.2%
Sonoma	\$25,854,007	\$26,617,535	\$27,421,167	\$28,565,621	\$903,871
% Increase		3.0%	3.0%	4.2%	3.5%
Trinity	\$451,395	\$473,471	\$492,954	\$506,794	\$18,466
% Increase		4.9%	4.1%	2.8%	4.1%



MENDOCINO COUNTY LABOR FORCE DATA DECEMBER 2019

Area	Labor Force	Employment	Unemployment Number	Unemployment Rate	Census Ratio Employment	Census Ratio Unemployment
Mendocino County	39,030	37,580	1,450	3.7%	1.000000	1.000000
Covelo CDP	430	400	20	5.4%	0.010759	0.015567
Fort Bragg City	3,380	3,290	100	2.8%	0.087450	0.065520
Mendocino CDP 380	430	390	50	11.3%	0.010247	0.033690
	380	380	0	0.0%	0.010058	0.000000
	260	260	10	2.7%	0.006822	0.004647
Ukiah City	7,160	6,800	370	5.1%	0.180887	0.251394
Willits City	1,870	1,830	50	2.4%	0.048592	0.030901

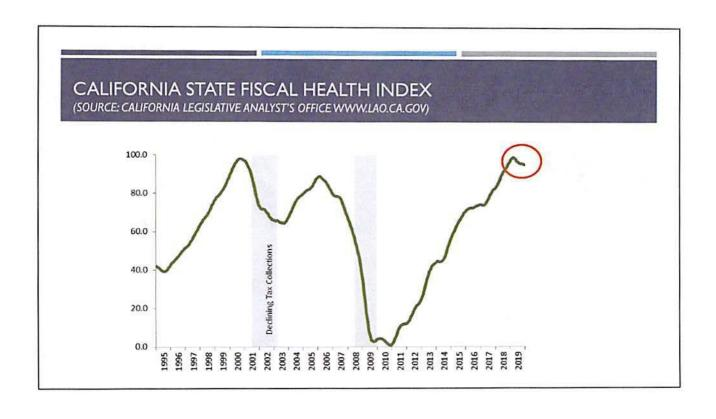
Source: California Employment Development Department - labormarketinfo.edd.ca.gov

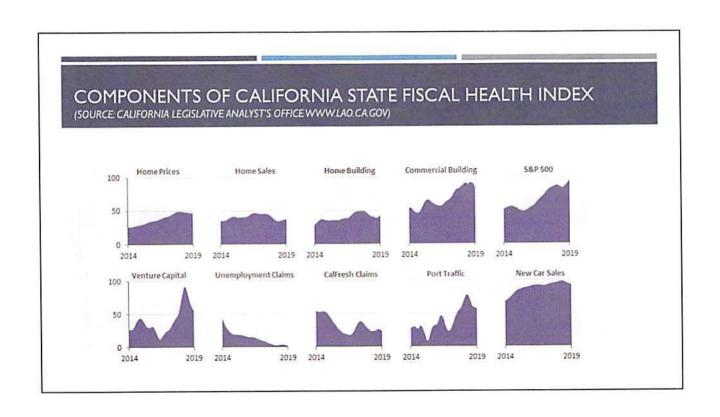
CALIFORNIA STATE TAX REVENUES EXCEEDING PROJECTIONS (IN MILLIONS THRU JANUARY 2020)

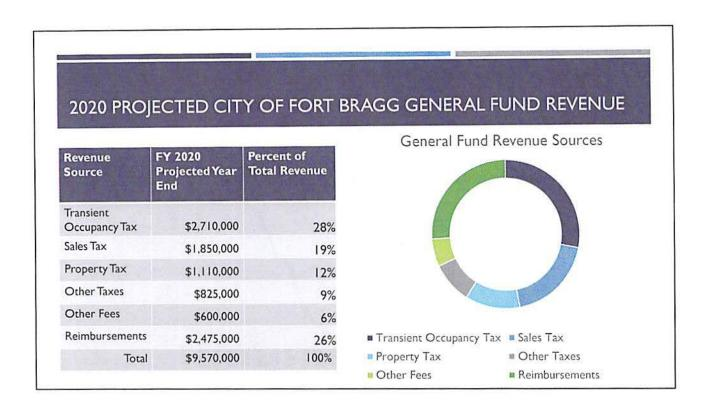
Tax Collections Fiscal Year to Date through January, 2020						
	ActualYTD	Projected YTD	Difference \$	Difference %		
Personal Income Tax	\$58,263	\$56,855	\$1,408	2.5%		
Corporation Tax	\$5,907	\$5,937	-\$30	5%		
Sales Tax	\$15,733	\$15,791	-\$58	4%		
Total	\$79,902	\$78,583	\$1,320	1.7%		
WITH THE PARTY OF		Tax Collections for Janu	Jary 2020			

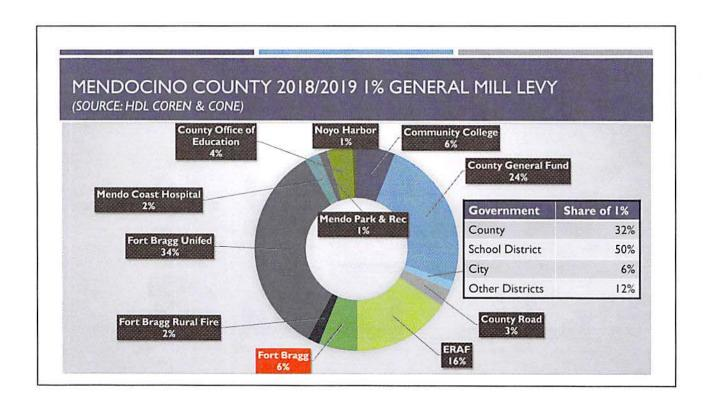
Tax Collections for January, 2020					
	ActualYTD	Projected YTD	Difference \$	Difference %	
Personal Income Tax	\$17,687	\$16,511	\$1,176	7.1%	
Corporation Tax	\$563	\$568	-\$5	9%	
Sales Tax	\$2,348	\$2,407	-\$59	-2.5%	
Total	\$20,598	\$19,486	\$1,112	5.7%	

Source: California Legislative Analyst's Office www.lao.ca.gov









CITY MANAGER MID-TERM BUDGET RECOMMENDATIONS

- Hold off making any reallocation or budget cuts to balance the \$77,000 projected shortfall in FY 19-20
- Reinforce Council's priority goal of adopting a balanced budget for 20-21
- Focus on a long-term plan to fix the budget structural deficit
 - Allocate \$35,000 for polling City of Fort Bragg voters and consultant assistance with a possible Sales Tax measure
 - Prioritize Council Goals and budget decisions to focus on Jobs/Industry and Housing
 - Prioritize City Services and consider reducing effort or eliminating certain programs

QUESTIONS?